PROPOSED CHILDCARE CENTRE

AT: 54 WESTMINSTER STREET, SCHOFIELDS NSW



ARTIST IMPRESSION

RE	EVISION SCHEDULE			
	SSUE DESCRIPTION A DRAFT PLANS	ISSUED BY	DRAWN BY	Y DATE 01/12/2020
	B DEVELOPMENT APPLICATION C GENERAL AMENDMENTS	NF	SO SO	07/12/2020 07/12/2020 04/01/2021
	D GENERAL AMENDMENTS	NF	SO	21/05/2021
	E GENERAL AMENDMENTS F GENERAL AMENDMENTS	AS NF	SO SO	29/07/2021 27/09/2021
	G GENERAL REVISION TO GF PLAN ADJUSTED CLASSROOM SIZES H GENERAL REVISION TO GF PLAN	NF	SO SO	28/10/2021
	H GENERAL REVISION TO GP PLAN	INF	50	02/11/2021

	Sheet List		
Number	Sheet Name	Current Revision	Current Revision Date
	COVER PAGE	H	02/11/2021
	SITE PLAN	Н	02/11/2021
	SITE ANALYSIS	н	02/11/2021
	DEMOLITION PLAN	Н	02/11/2021
	BASEMENT PLAN	Н	02/11/2021
	GROUND FLOOR PLAN	н	02/11/2021
	ROOF PLAN	Н	02/11/2021
	ELEVATIONS 01	Н	02/11/2021
	ELEVATIONS 02	Н	02/11/2021
	SECTIONS 01	Н	02/11/2021
	SECTIONS 02	Н	02/11/2021
	SHADOW DIAGRAM 01	Н	02/11/2021
	SHADOW DIAGRAM 02	Н	02/11/2021
	SHADOW DIAGRAM 03	Н	02/11/2021
	SHADOW DIAGRAM 04	Н	02/11/2021
	SHADOW DIAGRAM 05	Н	02/11/2021
	SHADOW DIAGRAM 06	Н	02/11/2021
	SHADOW DIAGRAM 07	Н	02/11/2021
	MATERIALS & FINISHES	Н	02/11/2021
	9m HEIGHT LIMIT DIAGRAM	Н	02/11/2021
	FLOOR AREA DIAGRAMS	Н	02/11/2021
	UNENCUMBERED FLOOR AREA CALCULATION	Н	02/11/2021
	LANDSCAPING PLAN	Н	02/11/2021
	LANDSCAPING LEGEND	Н	02/11/2021
	LANDSCAPING SPECIFICATION	Н	02/11/2021
	DEEP SOIL DIAGRAM	Н	02/11/2021
	EXCAVATION DIAGRAM	Н	02/11/2021
	SITE COVERAGE DIAGRAM	Н	02/11/2021
	DETAIL SECTION	H	02/11/2021
	DETAIL SECTION	Н	02/11/2021
	DETAIL SECTION	Н	02/11/2021



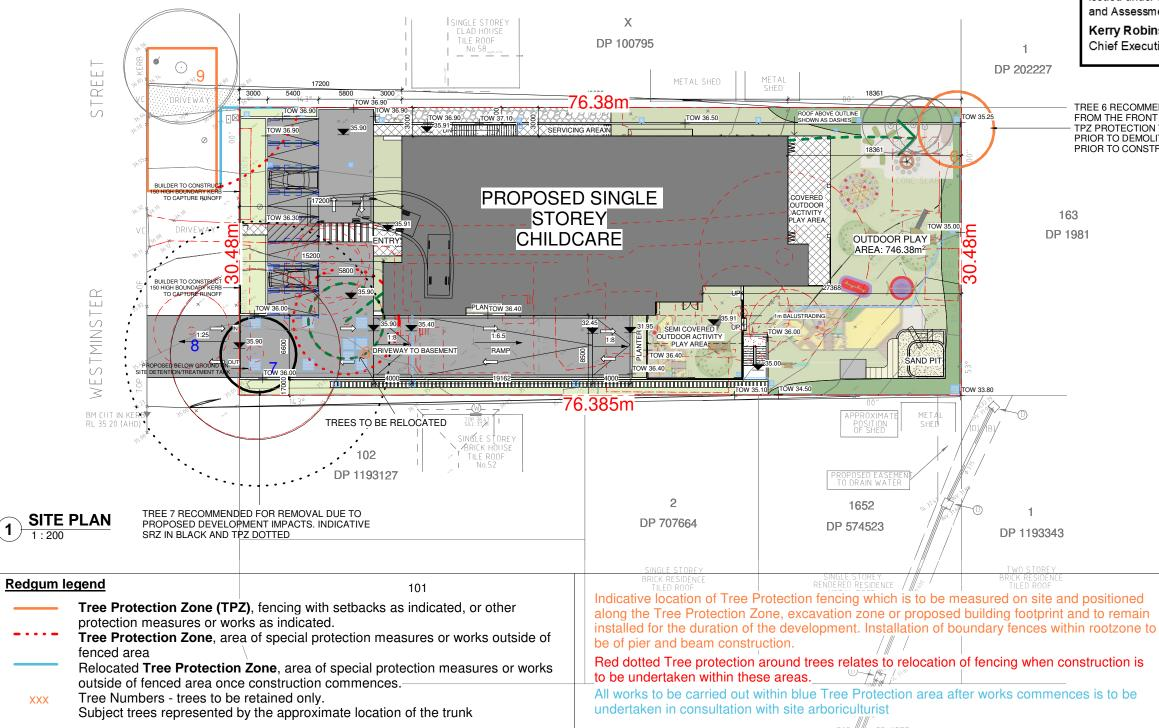
IECT DPOSED CHILDCARE

Vestminster Street ofields

Architects Pty Ltd 04, Level 4, No: 5 Celebration Drive VISTA - NSW 2153 Australia 51 2 8814-6991 FAX: 61 2 8814-6992 61 412 06 064 nto @ jaarchitects.com.au www.jaarchitects.com.au 19 946 375 Architect.Symon.Odudzawa (RAIA 6865)







Redgum Survey of Subject Trees to be Retained & Tree Protection Zones All Tree Protection Zones are to be measured on site

EVISION SCHEDULE				0m _4m	8m	12m	16m	20m	CONSULTANTS	PM	NORTH POINT	CLIENT			PROJEC
ISSUE DESCRIPTION	ISSUED BY	DRAWN BY	DATE									WESTMINSTER F	PROJECTS		PROP
A DRAFT PLANS	NF	SO	01/12/2020												
B DEVELOPMENT APPLICATION	NF	SO	07/12/2020	VISUAL SCALE	1:200 @ A										
C GENERAL AMENDMENTS	NF	SO	04/01/2021									DRAWING TITLE			54 W
D GENERAL AMENDMENTS	NF	SO	21/05/2021												
E GENERAL AMENDMENTS	AS	SO	29/07/2021									SITE PLAN			Schof
F GENERAL AMENDMENTS	NF	SO	27/09/2021												
G GENERAL REVISION TO GF PLAN ADJUSTED CLASSROOM SIZES	NF	SO	28/10/2021								THIS DRAWING ISSUE	DATE	SCALE @ A1		JS Ar
H GENERAL REVISION TO GF PLAN	NF	SO	02/11/2021								HAS BEEN REVIEWED BY	02/11/2021	As indicated		Suite 4.0
											DIRECTOR - SO				BELLA VI T :61
									DISCLAIMER: CONCEPTS AND INFORMATION CONTAINED IN THIS DRAWING ARE COPYRIGHT AND MAY			PROJECT NUMBER	DRAWING No.	ISSUE	M :61
									NOT BE REPRODUCED IN WHOLE OR PART OR BY ANY MEDIUM, WITHOUT THE WRITTEN PERMISSION OF JAS ARCHITECTS PTV LTD. DO NOT SCALE THIS BRAWING, USE FIGURED DIMENSIONS ONLY. VERIFY ALL PROJECT DIMENSIONS BEFORE COMMENCING ON-SITE WORK OR OFF-SITE FARICATION. NOTIFY JAS ARCHITECTS PTV LTD OF ANY			037 / 17-18	A001	Н	E :info W :ww ABN 70 119 9 Nominated Ar

1



DEVELOPMENT CONSENT SPP-21-00001 Issued 21/12/2021

This document and conditions of consent form the approval issued under the provisions of the Environmental Planning and Assessment Act 1979.

Kerry Robinson, OAM Chief Executive Officer

TREE 6 RECOMMENDED TO BE TRANSPLANTED FROM THE FRONT TO THE REAR OF THE SITE. - TPZ PROTECTION TO BE INSTALLED IN SITU PRIOR TO DEMOLITION AND TREE RELOCATED

PRIOR TO CONSTRUCTION

163 DP 1981

10P 01

CALCULATION DATA

Site Area: 2327 m²

Child Care: Floor Area: Ground Floor: 703.88m²

Playground:

Covered Play area: 108.40m² Total: 746.38m²

Car Parking: Required: 36 Proposed: 36 Staff Parking: 18

> Visitor Parking: 18 Disabled: 4

Landscaping Area: Proposed: 708.835m² (30.46%)

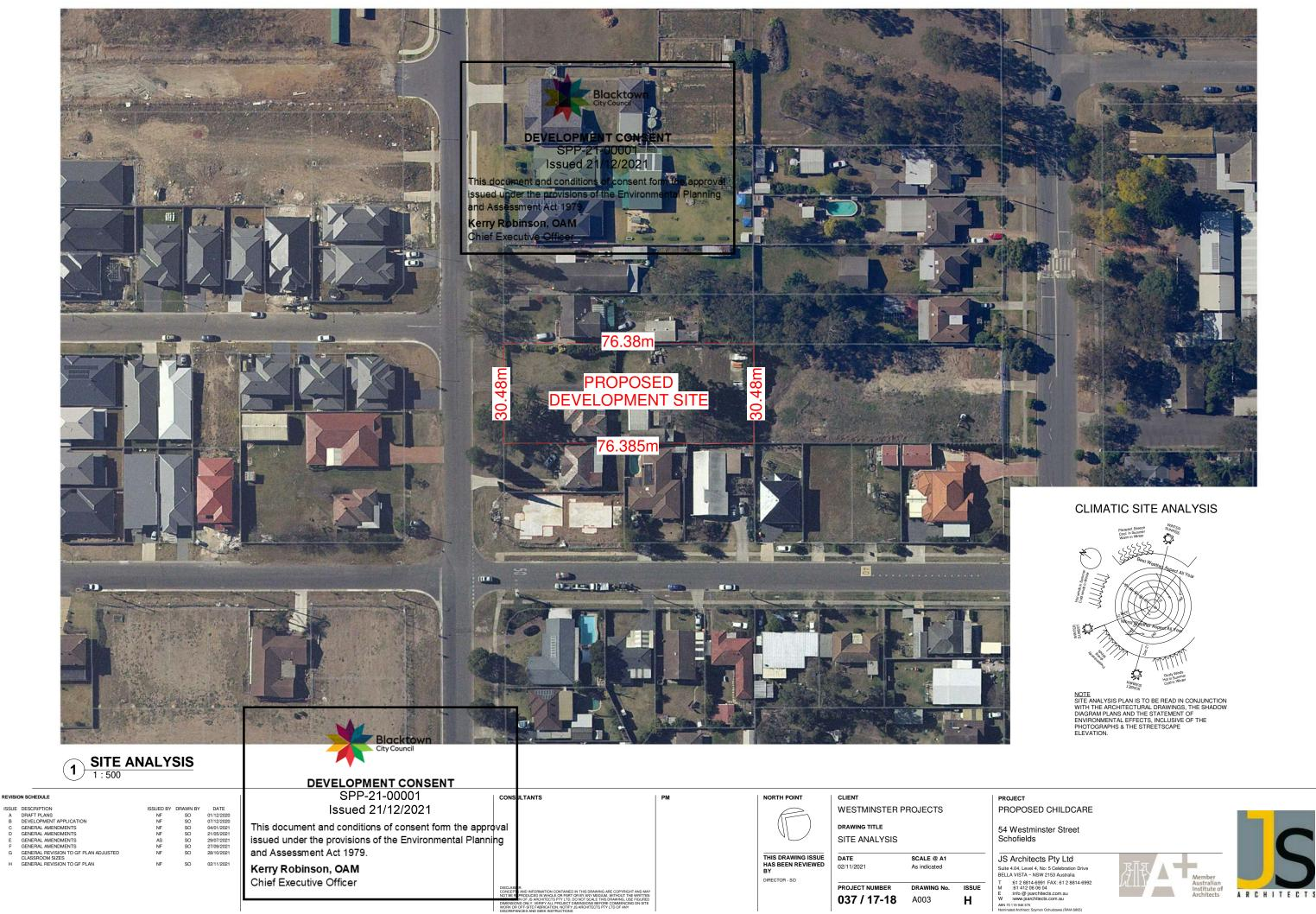


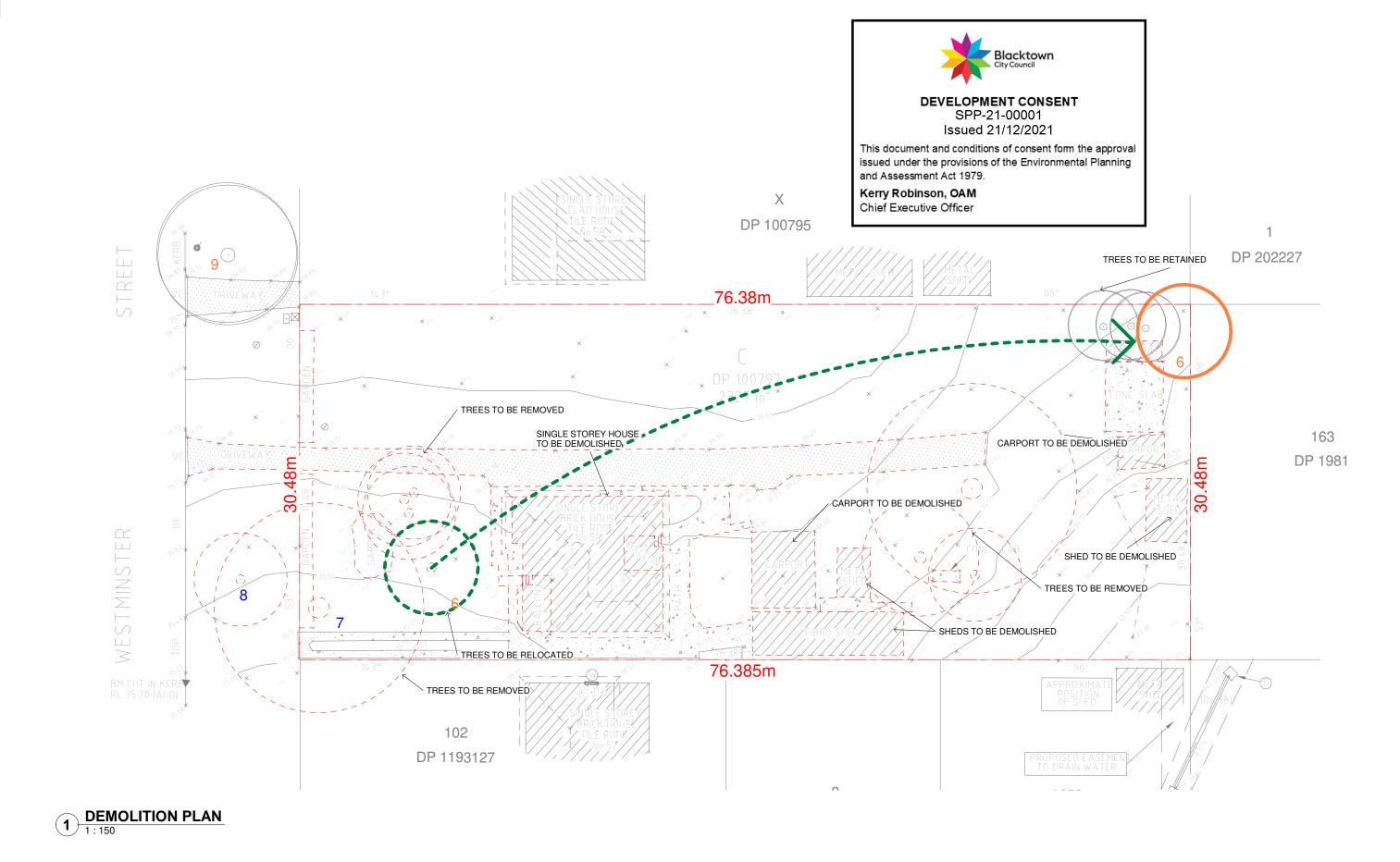
lestminster Street fields

rchitects Pty Ltd 04, Level 4, No: 5 Celebration Drive /ISTA ~ NSW 2153 Australia 2 8814-6991 FAX: 61 2 8814-699 412 06 06 04 fo @ jsarchitects.com.au ww.jsarchitects.com.au 46 575 chitect: Szymon Ochudzawa (RAIA 6865











PROJECT PROPOSED CHILDCARE

54 Westminster Street Schofields

 JS Architects Pty Ltd

 Suite 4.04, Level 4, No: 5 Celebration Drive

 BELLA VIST - NSW 2153 Australia

 T
 51 2.8814.6991 FAX: 61 2.8814-6992

 Si 41 260 66 04

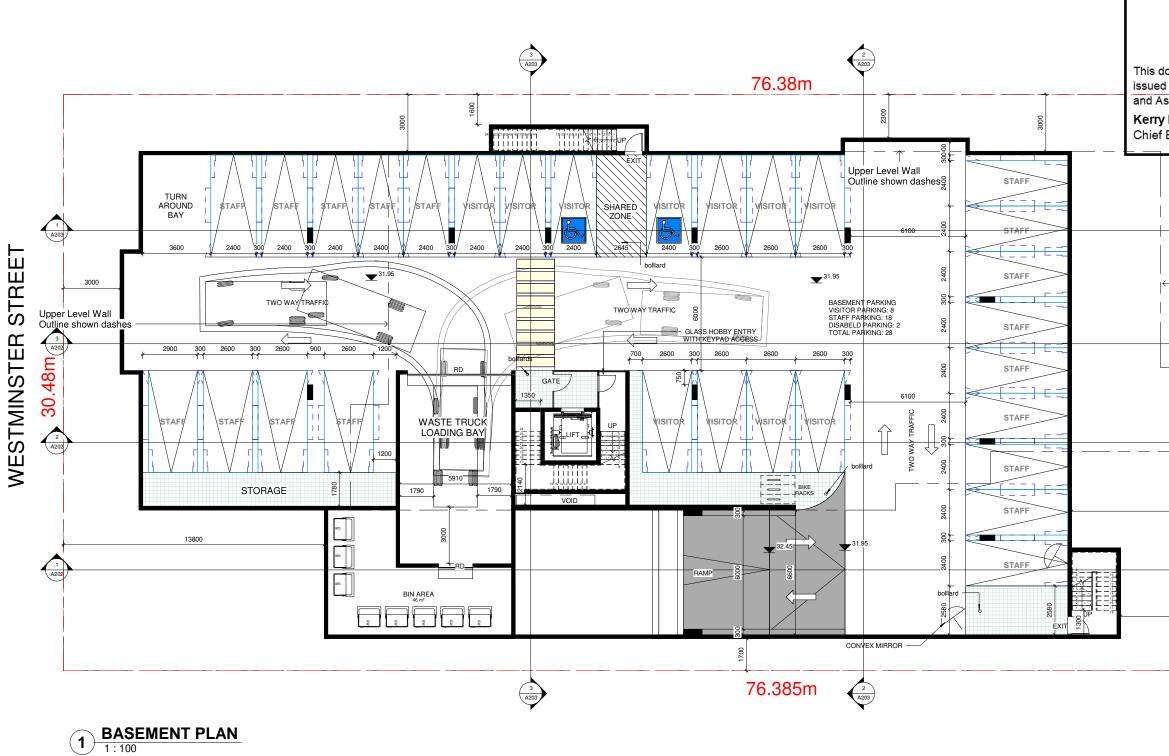
 Winto Giparchitects.com.au

 ANN 201 19.46 575

 Nominated Arthitects:Symo Obdusave (MMA.0885)

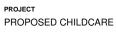






REVISION SCHEDULE				0	m 4m	6m	0m	10m	CONSULTANTS	PM	NORTH POINT	CLIENT	
ISSUE DESCRIPTION A DRAFT PLANS	ISSUED BY NF	SO	01/12/2020	<u>huuun</u>			8m				R	WESTMINSTER F	PROJECTS
B DEVELOPMENT APPLICATION C GENERAL AMENDMENTS	NF	SO SO	07/12/2020 04/01/2021	VISUAL SC	ALE 1:100 @	A1						DRAWING TITLE	
D GENERAL AMENDMENTS	NF	SO	21/05/2021										
E GENERAL AMENDMENTS	AS	SO	29/07/2021									BASEMENT PLAN	1
F GENERAL AMENDMENTS	NF	SO	27/09/2021										
G GENERAL REVISION TO GF PLAN ADJUSTED CLASSROOM SIZES	NF	SO	28/10/2021								THIS DRAWING ISSUE	DATE	SCALE @ A1
H GENERAL REVISION TO GF PLAN	NF	SO	02/11/2021								HAS BEEN REVIEWED		
											BY	02/11/2021	1:100
											DIRECTOR - SO		
									DISCLAIMER: CONCEPTS AND INFORMATION CONTAINED IN THIS DRAWING ARE COPYRIGHT AND MAY			PROJECT NUMBER	DRAWING No.
									CONCEPTION TRADEMILIAR CONTINUE ON INTRUMINE AND THE CONTINUE TO THE REPROTECTION TO THE REPROTECT STATEMENT OF THE CONTINUE TO THE REPROTECT STATEMENT OF THE CONTINUE TO THE WAITTEN PERMISSION OF JA ARCHITECTS STATEMENT OF DATA THE CONTINUE TO THE WAITTEN DIMENSIONS OF JA ARCHITECTS STATEMENTS OF DATA THE CONTINUE OF STATE WORK OR OFF-SITE FABRICATION. NOTIFY JA ARCHITECTS PTY LTD OF ANY DISCREPANCIES AND SEEK INSTRUCTIONS			037 / 17-18	A100

DEVELOPMENT CONSENT SPP-21-00001 Issued 21/12/2021	
ocument and conditions of consent form the approval under the provisions of the Environmental Planning	
Robinson, OAM Executive Officer	
	1 (A203)
Upper Level Wall	
Outline shown dashes	
	30.48m
	2 A202
23068	ł
	1 A202
20469	¢
BASEMENT AREA: 1155.55m ²	



54 Westminster Street Schofields

JS Architects Pty Ltd Suite 4.04, Level 4, No: 5 Celebration Drive BELLA VISTA ~ NSW 2153 Australia 121 2 814-6991 FAX: 61 2 8814-6992 :61 412 06 06 04 :info @ jsarchitects.com.au :www.jsarchitects.com.au 70 119 946 575

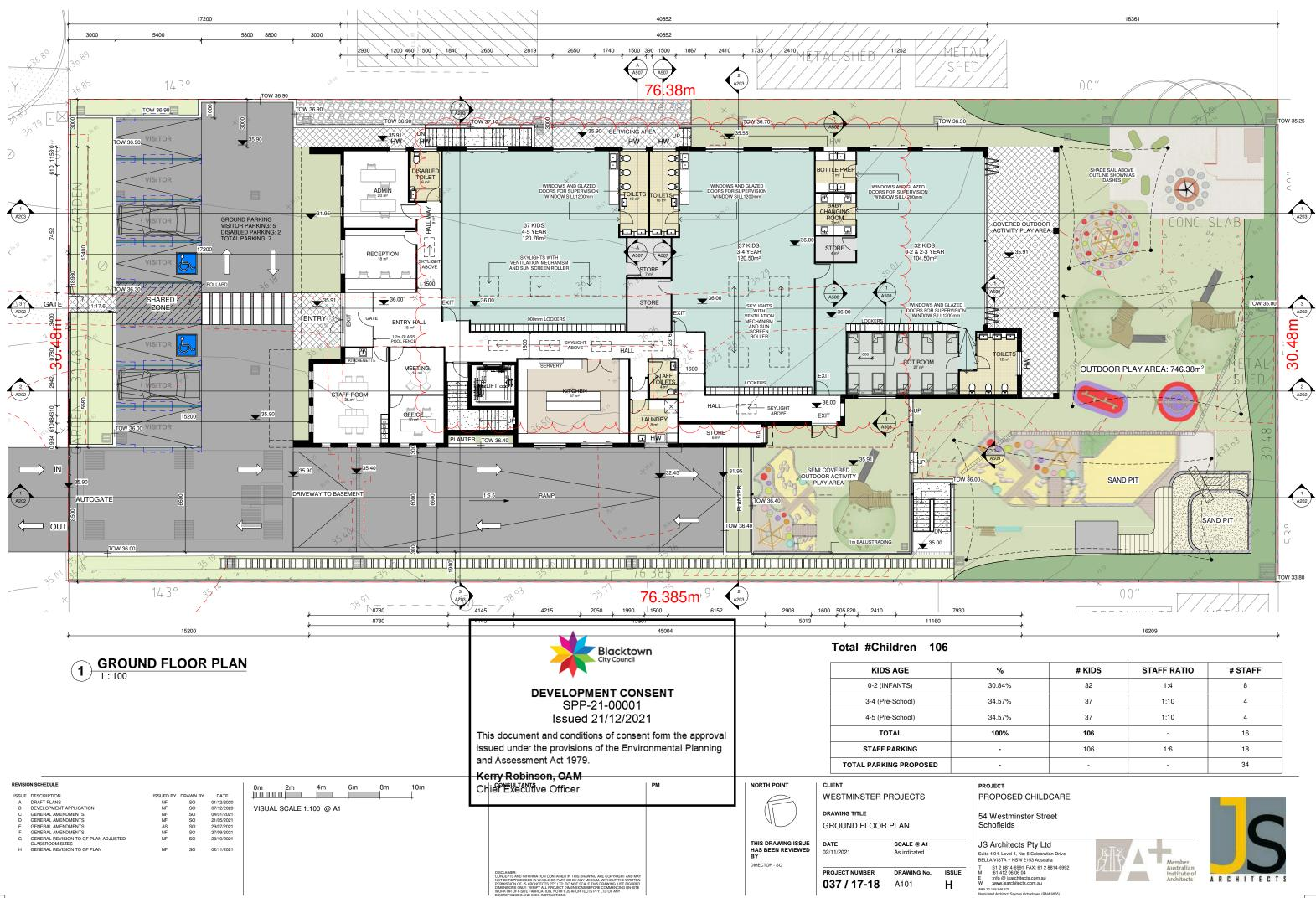
T M E W

ISSUE

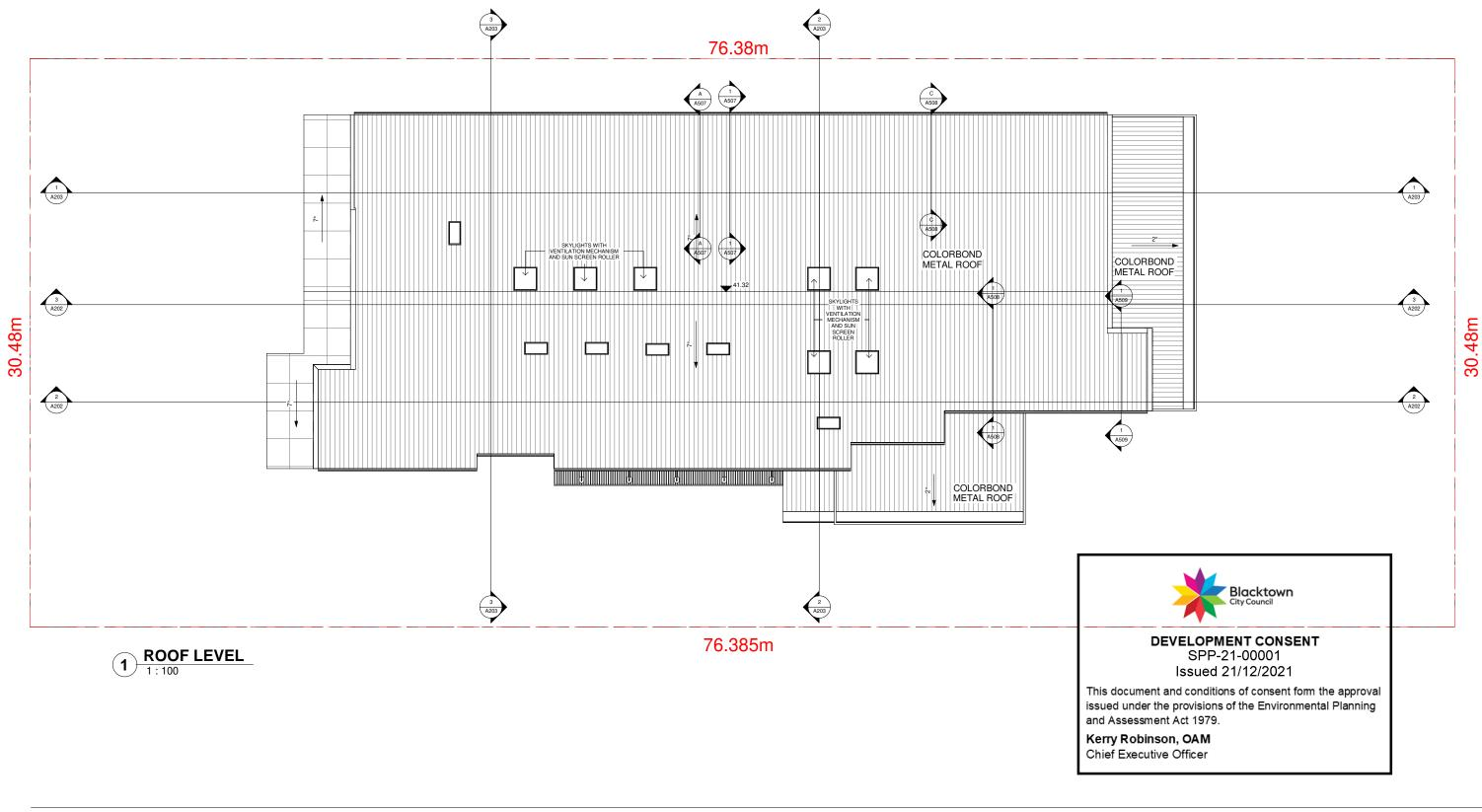
н







%	# KIDS	STAFF RATIO	# STAFF
0.84%	32	1:4	8
4.57%	37	1:10	4
4.57%	37	1:10	4
100%	106	-	16
•	106	1:6	18
-	-	-	34



REVISION SCHEDULE				0m	2m	4m	6m	8m	10m	CONSULTANTS	PM	NORTH POINT	CLIENT			PROJECT
ISSUE DESCRIPTION A DRAFT PLANS	ISSUED BY	DRAWN BY		10000					7				WESTMINSTER F	ROJECTS		PROPOSI
B DEVELOPMENT APPLICATION	NF	so	01/12/2020 07/12/2020	VISUAL S	SCALE 1	:100 @ A	1						DRAWING TITLE			
C GENERAL AMENDMENTS D GENERAL AMENDMENTS	NF	so	04/01/2021 21/05/2021										-			54 Westm
E GENERAL AMENDMENTS F GENERAL AMENDMENTS	AS NF	SO SO	29/07/2021 27/09/2021										ROOF PLAN			Schofields
G GENERAL REVISION TO GF PLAN ADJUSTED CLASSROOM SIZES	NF	so	28/10/2021									THIS DRAWING ISSUE	DATE	SCALE @ A1		
H GENERAL REVISION TO GF PLAN	NF	SO	02/11/2021									HAS BEEN REVIEWED	02/11/2021	1:100		JS Archite Suite 4.04, Level
												BY DIRECTOR - SO				BELLA VISTA ~ N
										DISCLAIMER: CONCEPTS AND INFORMATION CONTAINED IN THIS DRAWING ARE COPYRIGHT AND MAY			PROJECT NUMBER	DRAWING No.	ISSUE	T :61 2 8814- M :61 412 06
										NOTE REPRODUCED IN WHOLE OR PART OR BY ANY MEDUAL WITHOUT THE WRITTEN PERMISSION OF JS ARCHITECTS PTY LTD. DO NOT SCALE THIS DRAWING, USE FIGURED DIMENSIONS ONLY. VERTY ALL PROJECT DIMENSIONS BEFORE COMMENCING ON-SITE			037 / 17-18	A102	н	E :info@jsar W :www.jsarch
										WORK OR OFF-SITE FABRICATION. NOTIFY JS ARCHITECTS PTY LTD OF ANY DISCREPANCIES AND SEEK INSTRUCTIONS						ABN 70 119 946 575 Nominated Architect: Sz

ECT DPOSED CHILDCARE

Vestminster Street ofields

 vchitects
 Pty
 Ltd

 04, Lavel 4, No: 5 Celebration Drive
 VISTA ~ NSW 2153 Australia

 112 8814-6991
 FAX: 61 2 8814-6992

 61 412 06 06 05
 61 420 c0 06 00

 19 384 575
 Www.jjaarchitects.com.au

 19 984 575
 Verbints: Signon Ochutzave (PAIA 6865)



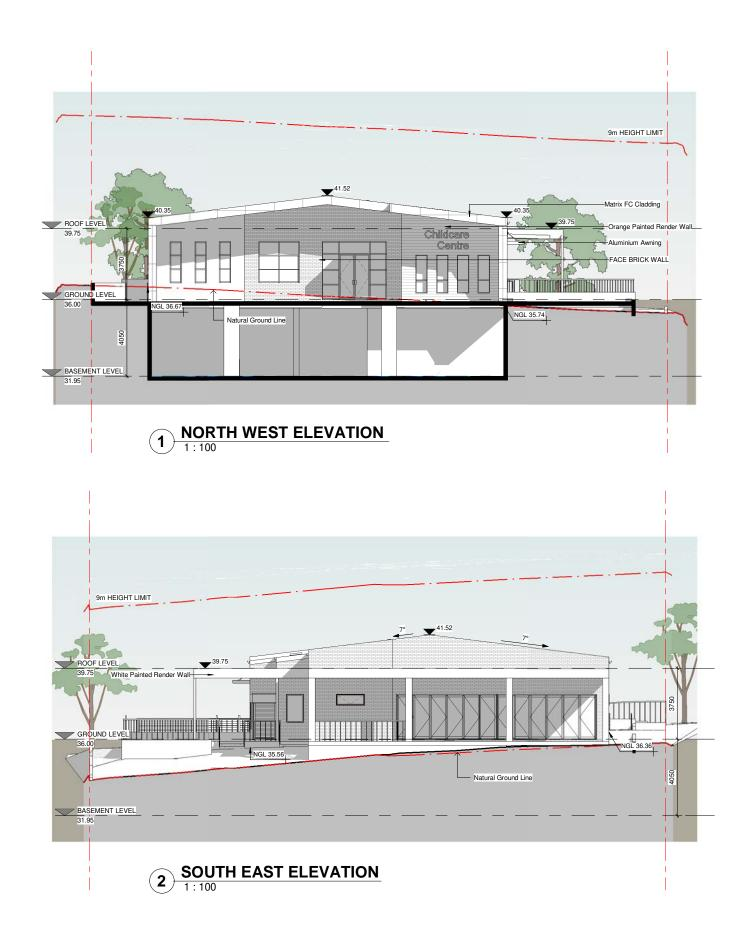




DEVELOPMENT CONSENT SPP-21-00001 Issued 21/12/2021

This document and conditions of consent form the approval issued under the provisions of the Environmental Planning and Assessment Act 1979.

Kerry Robinson, OAM Chief Executive Officer



REVISION SCHEDULE				0m 2m 4m 6m	8m	10m	CONSULTANTS	PM	NORTH POINT	CLIENT			PROJE
ISSUE DESCRIPTION	ISSUED BY	DRAWN BY	DATE			1				WESTMINSTER P	BOJECTS		PRO
A DRAFT PLANS	NF	SO	01/12/2020			•					HOULOID		1
B DEVELOPMENT APPLICATION	NF	SO	07/12/2020	VISUAL SCALE 1:100 @ A1									
C GENERAL AMENDMENTS	NF	SO	04/01/2021							DRAWING TITLE			54 W
D GENERAL AMENDMENTS	NF	SO	21/05/2021										
E GENERAL AMENDMENTS	AS	SO	29/07/2021							ELEVATIONS 01			Scho
F GENERAL AMENDMENTS	NF	SO	27/09/2021										
G GENERAL REVISION TO GF PLAN ADJUSTED CLASSROOM SIZES	NF	SO	28/10/2021						THIS DRAWING ISSUE	DATE	SCALE @ A1	·	JS A
H GENERAL REVISION TO GF PLAN	NF	SO	02/11/2021						HAS BEEN REVIEWED BY	02/11/2021	1:100		Suite 4.0
									DIRECTOR - SO				BELLA V
							DISCLAIMER: CONCEPTS AND INFORMATION CONTAINED IN THIS DRAWING ARE COPYRIGHT AND MAY			PROJECT NUMBER	DRAWING No.	ISSUE	M :6
							NOT BE REPRODUCED IN WHOLE OR PART OR BY ANY MEDIUM, WITHOUT THE WRITTEN PERMISSION OF JS ARCHTECTS PTV LTD. DO NOT SCALE THIS DRAWING, USE RIGURED DIMENSIONS OLV, VERITY ALL PROLECT DIMENSIONS BEFORE COMMENSIONG ON-SITE WORK OR OFF-SITE FABRICATION. NOTIFY JS ARCHTECTS PTV LTD OF ANY DISCREPANCES AND SEK INSTRUCTIONS			037 / 17-18	A200	н	E :inf W :ww ABN 70 119 Nominated A

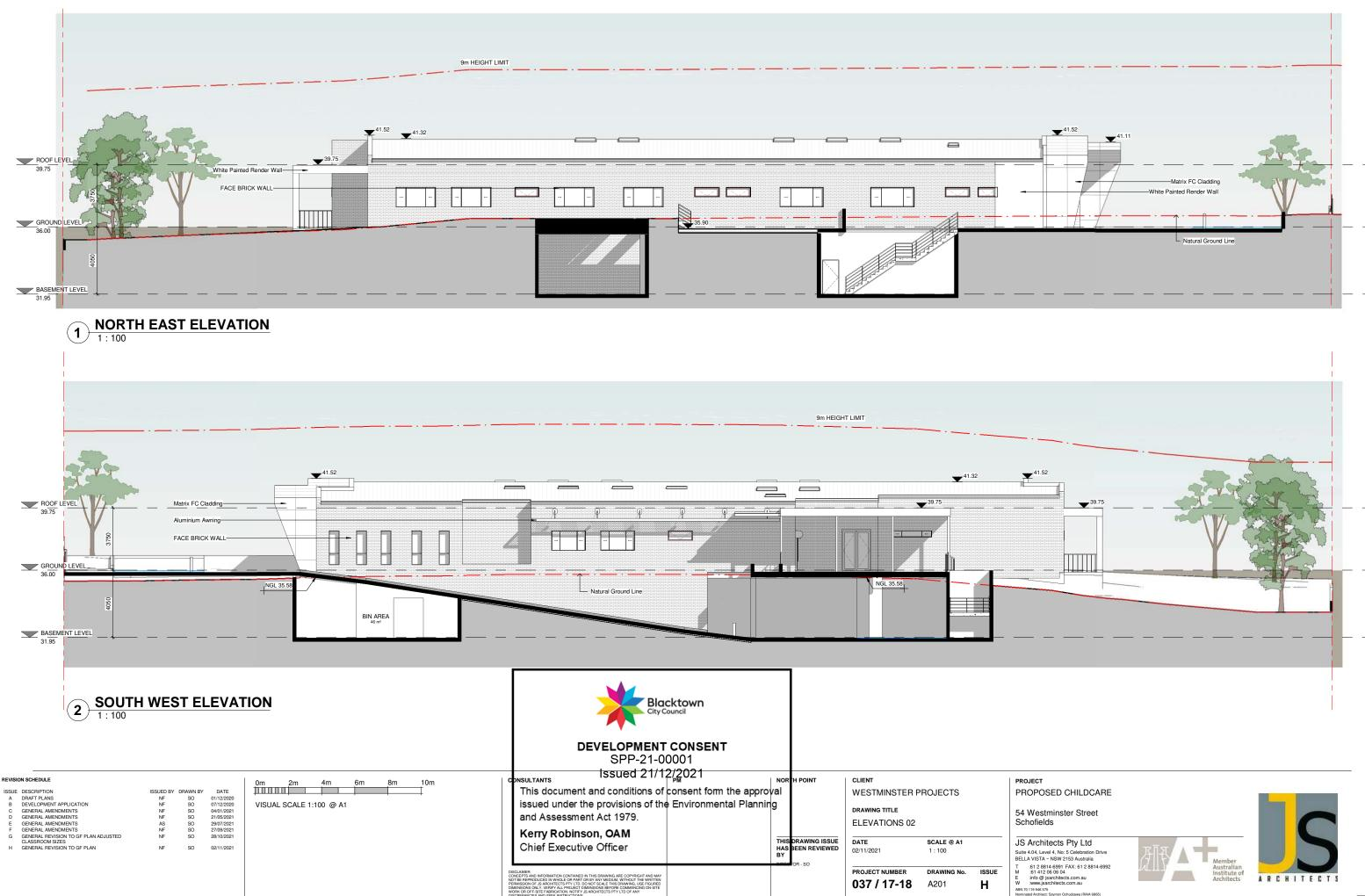
IECT DPOSED CHILDCARE

Vestminster Street ofields

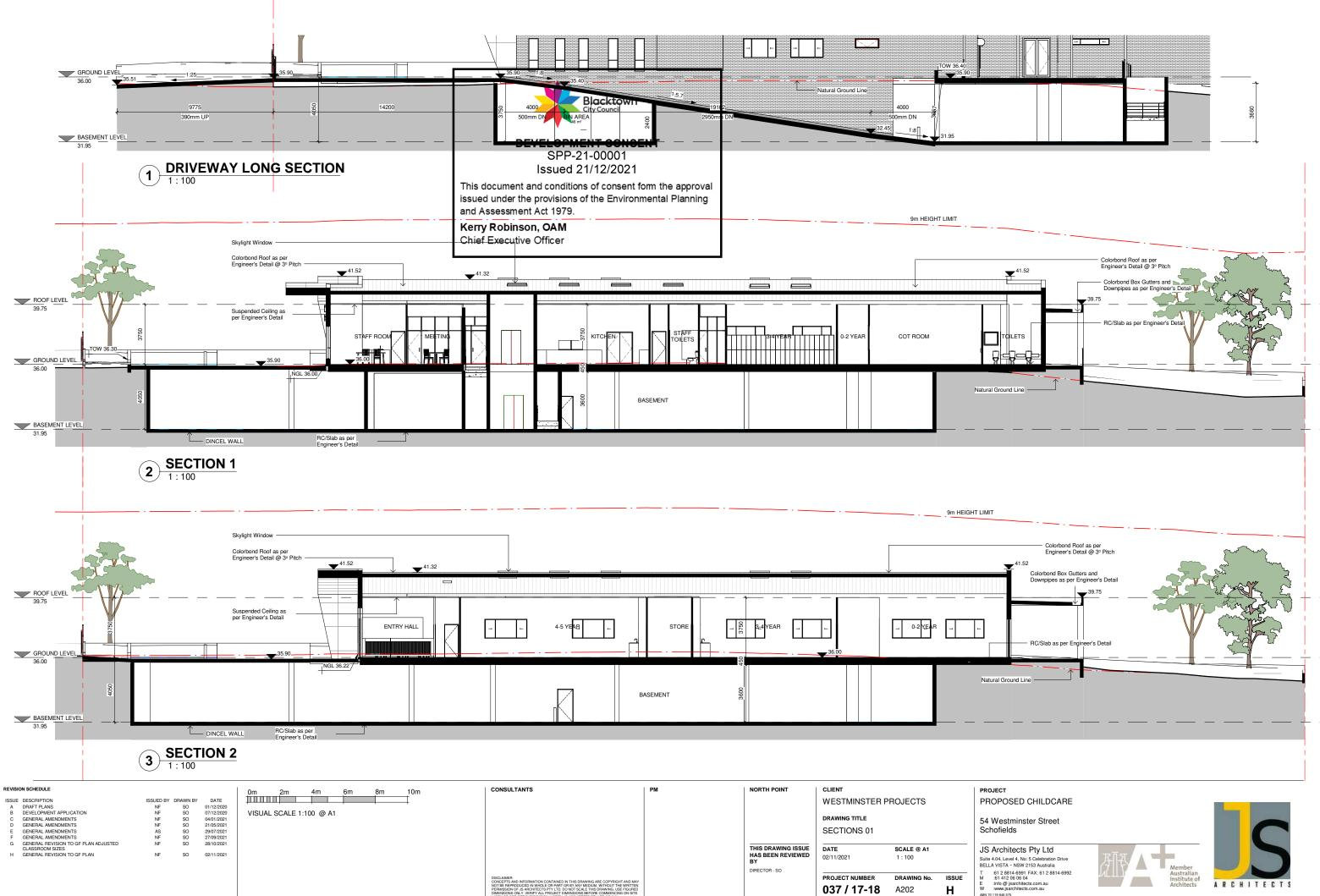
Architects Pty Ltd 0.4, Level 4, No: 5 Celebration Drive VISTA - NSW 2153 Australia 61 2 8814-6991 FAX: 61 2 8814-6992 61 412 60 60 64 1016 @ jearchitects.com.au 1946 575 4 krelitect: Saymon Odudzava (RAIA.6865)



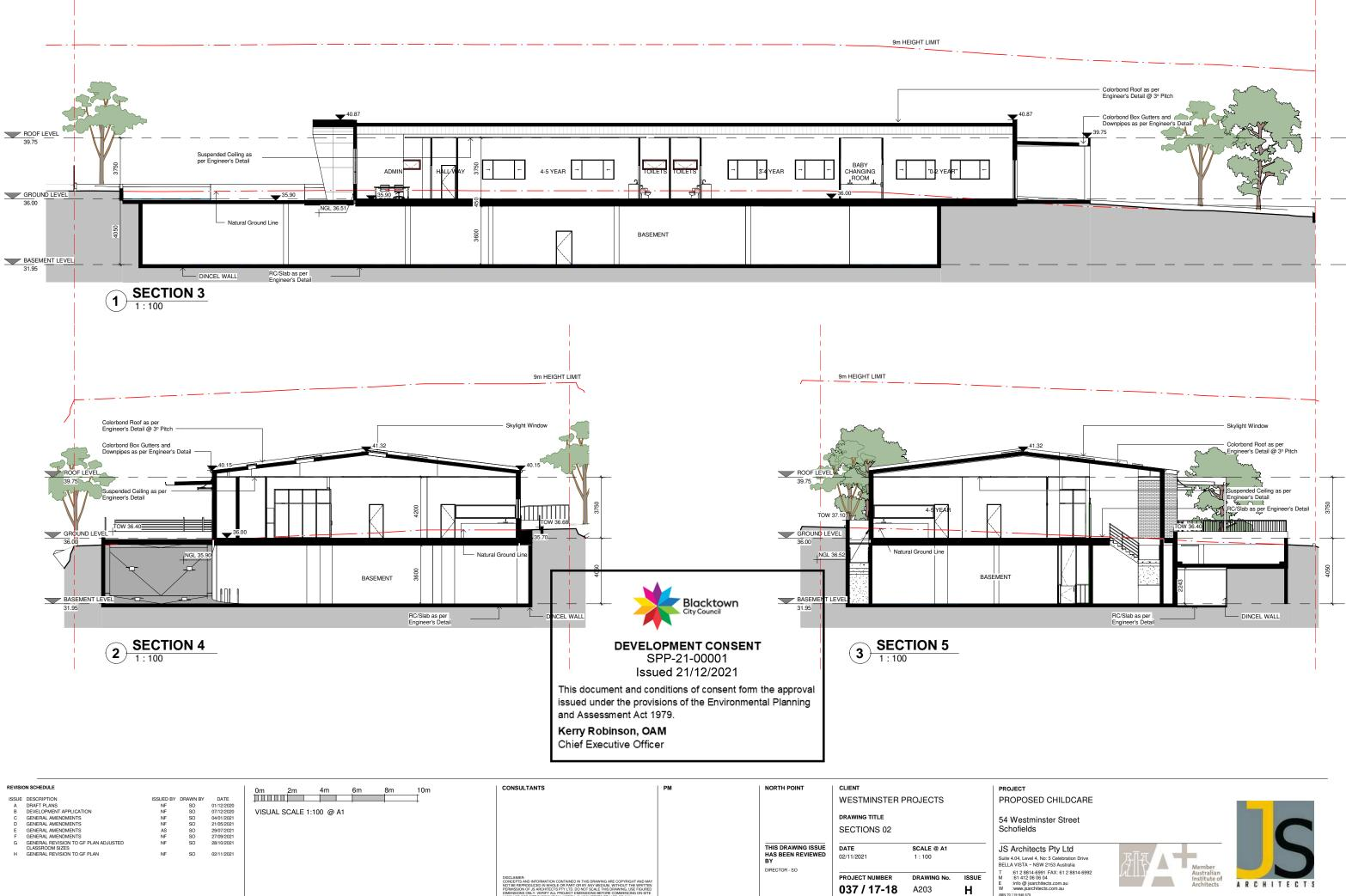




LA VISTA ~ NSW 2155 Australia \$12.8814-6991 FAX: 61.28814-6992 \$61.412.06.06.04 \$info@jsarchitects.com.au \$10.1946.575 \$10.064 Architect: Symmo Ochutzawa (RalA 6865)




LA VISTA ~ NSW 2155 Australia \$12.8814-6991 FAX: 61.28814-6992 \$61.412.06.06.04 \$info@jsarchitects.com.au \$10.1946.575 \$10.064 Architect: Symmo Ochutzawa (RalA 6865)




LA VISTA ~ NSW 2155 Australia :61 2 8814-6991 FAX: 61 2 8814-6992 :61 412 06 06 04 :info @ jsarchitects.com.au :www.jsarchitects.com.au 70 119 496 575





REVISION SCHEDULE

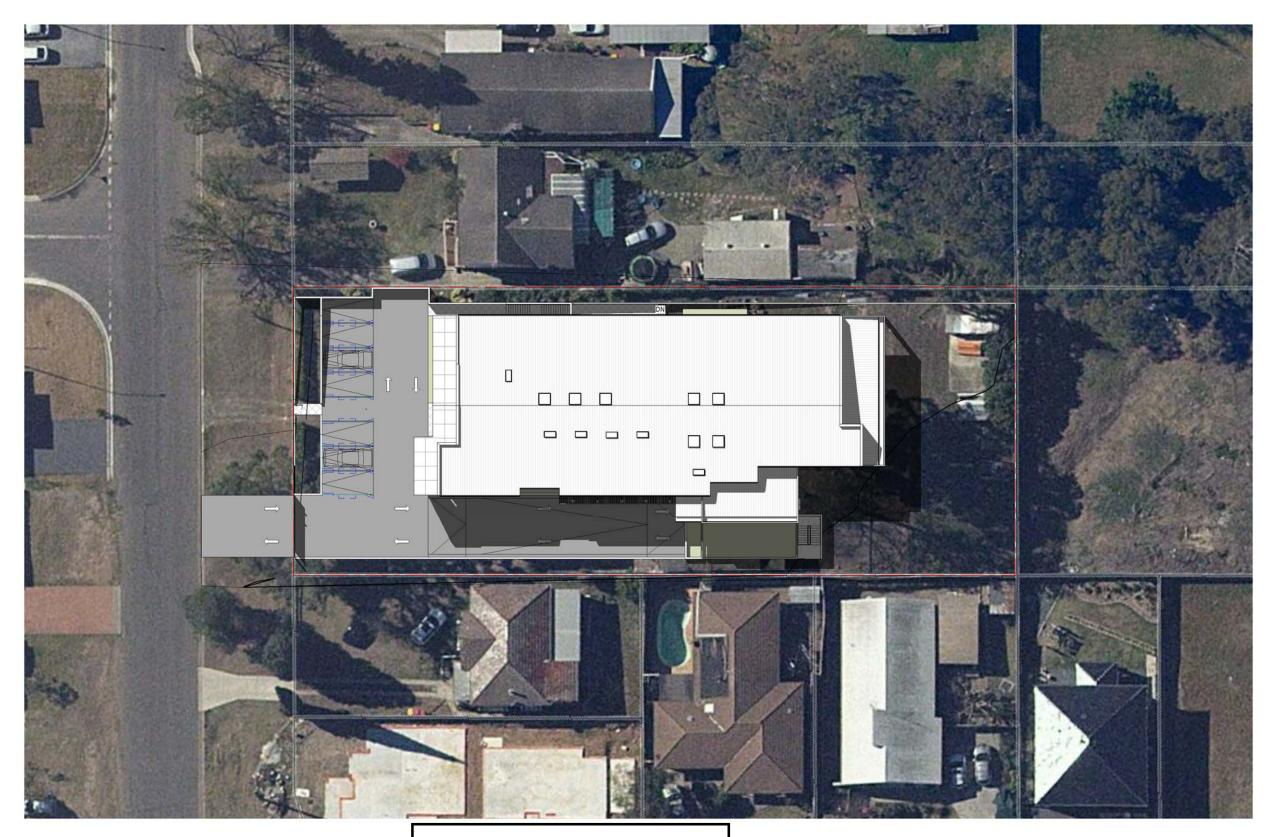




REVISION SCHEDULE

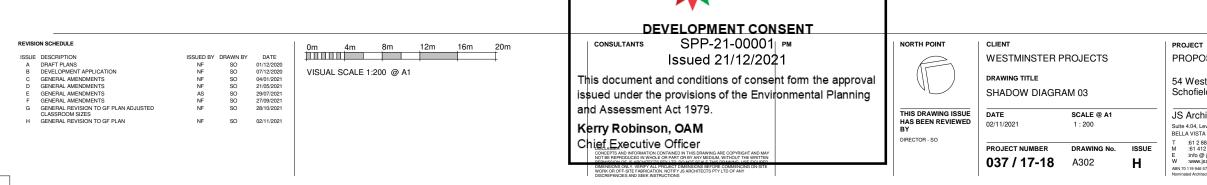
121 2 814-6991 FAX: 61 2 8814-6992 :61 412 06 06 04 :info @ jsarchitects.com.au :www.jsarchitects.com.au 70 119 946 575





Blacktown City Council

1 SHADOW DIAGRAM @ 11am 21st JUNE 1:200



PROPOSED CHILDCARE

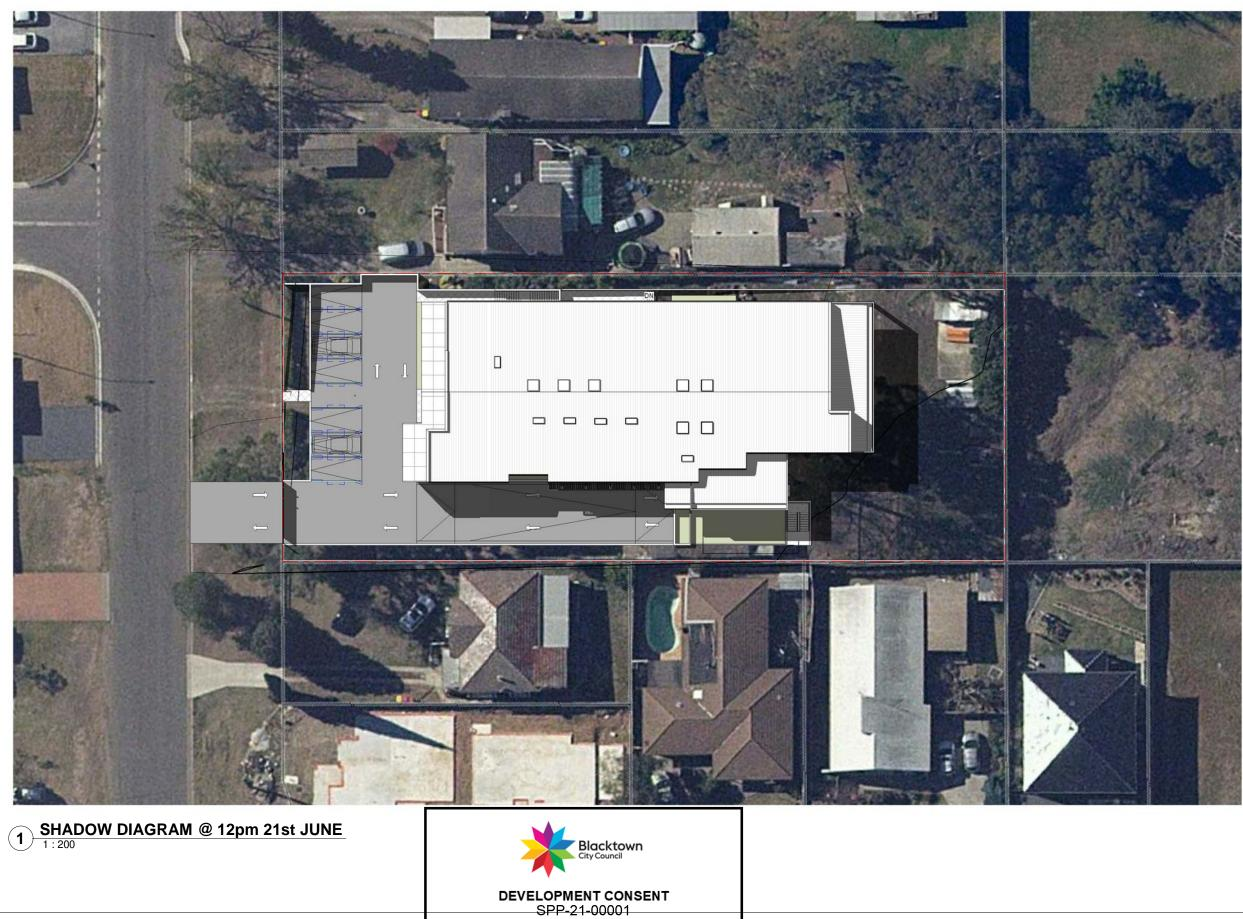
54 Westminster Street Schofields

JS Architects Pty Ltd Suite 4.04, Level 4, No: 5 Celebration Drive BELLA VISTA ~ NSW 2153 Australia :61 412 06 06 04 :info @ jsarchitects.com.au :www.jsarchitects.com.au









REVISION SCHEDULE		0m 4m 8m 12m 16m 20m	CONSULTANTS ISSUED 21/12/2021 ™	NORTH POINT	CLIENT	
ISSUE DESCRIPTION	ISSUED BY DRAWN BY DATE				WESTMINSTER PROJE	CTS
A DRAFT PLANS B DEVELOPMENT APPLICATION	NF SO 01/12/2020 NF SO 07/12/2020		This document and conditions of consent form the approval			
C GENERAL AMENDMENTS	NF SO 04/01/2021	VISUAL SCALE 1:200 @ A1	issued under the provisions of the Environmental Planning		DRAWING TITLE	
D GENERAL AMENDMENTS	NF SO 21/05/2021		· · · · · ·		SHADOW DIAGRAM 04	
E GENERAL AMENDMENTS F GENERAL AMENDMENTS	AS SO 29/07/2021 NF SO 27/09/2021		and Assessment Act 1979.		SHADOW DIAGRAM 04	
G GENERAL REVISION TO GF PLAN ADJU CLASSROOM SIZES			Kerry Robinson, OAM	THIS DRAWING ISSUE	DATE SCAL	.E @ A1
H GENERAL REVISION TO GF PLAN	NF SO 02/11/2021		Kerry Robinson, OAM	HAS BEEN REVIEWED	02/11/2021 1:200	-
			Chief Executive Officer	BY	02/11/2021	0
				DIRECTOR - SO		
			DISCLAIMER:]	PROJECT NUMBER DRAW	VING No. ISSUE
			WOTER EREPRODUCED IN INVEST. E OF NAME OF IN A AVVIENTIAL WITHOUT THE WITHTON PERMISSION OF IS ARAPTINETISSFIP THE DON'T SALE. THE SHAWINKI, USE FIGURED DIMENSIONS ON Y, VIENTY ALL PROLICET DIMENSIONS BEFORE COMMENCIANG ON STE WORK, OF OF SITE FRANKTON, WOTTY X, BACHTERES TRY THE DOT ANY		037 / 17-18 A303	3 H

PROJECT PROPOSED CHILDCARE

54 Westminster Street Schofields

JS Architects Pty Ltd Suite 4.04, Level 4, No: 5 Celebration Drive BELLA VISTA - NSW 2153 Australia T - 512 2814-6991 FAX: 612 8814-6992 M - :info @ jsarchitects com.au www.jsarchitects.com.au 84N70 11948-675







									SPP-21-0000)1				
REVISION SCHEDULE				0m 4m 8m	12m	16m	20m	CONSULTANTS	Issued 21/12/2	Q2m1	NORTH POINT	CLIENT		PRO
ISSUE DESCRIPTION A DRAFT PLANS B DEVELOPMENT APPLICATION C GENERAL AMENDMENTS D GENERAL AMENDMENTS E GENERAL AMENDMENTS F GENERAL AMENDMENTS	ISSUED BY NF NF NF NF AS NF	DRAWN BY SO SO SO SO SO SO SO	 DATE 01/12/2020 07/12/2020 04/01/2021 21/05/2021 29/07/2021 27/09/2021 	VISUAL SCALE 1:200	@ A1				t and conditions of cons the provisions of the En ent Act 1979.		\bigcirc	WESTMINSTER F DRAWING TITLE SHADOW DIAGR		PR 54 Sch
G GENERAL REVISION TO GF PLAN ADJUSTED CLASSROOM SIZES H GENERAL REVISION TO GF PLAN	NF	SO SO	28/10/2021 02/11/2021					Kerry Robin Chief Execut			THIS DRAWING ISSUE HAS BEEN REVIEWED BY DIRECTOR - SO	DATE 02/11/2021	SCALE @ A1 1 : 200	 JS Suite BELL
								NOT BE REPRODUCED IN WHO PERMISSION OF JS ARCHITEC DIMENSIONS ONLY, VERIFY AL	CONTAINED IN THIS DRAWING ARE COPYRIGHT AND MAY LE OR PART OR BY ANY MEDIUM, WITHOUT THE WRITTEN S PTY TID. DO NOT SCALE THIS DRAWING, USE FIGURED PROLECT DIMENSIONS BEFORE COMMENSIONS ON-SITE ON. NOTIFY JS ARCHITECTS PTY LTD OF ANY TRUCTIONS			PROJECT NUMBER 037 / 17-18	drawing №. A304	M E W ABN 70 Nomina

OJECT ROPOSED CHILDCARE

Westminster Street

Architects Pty Ltd a 4.04, Level 4, No: 5 Celebration Drive LA VISTA ~ NSW 2153 Australia :61 2 8814-6991 FAX: 61 2 8814-6992 :61 412 06 00 4 :into @ jsarchitects.com.au www.jsarchitects.com.au 0 19948 4575 used Architect.Symon Octudawa (FMA 6865)







1 SHADOW DIAGRAM @ 2pm 21st JUNE									Blackt						
REVISION SCHEDULE ISSUE DESCRIPTION A DRAFT PLANS B DEVELOPMENT APPLICATION C GENERAL AMENDMENTS D GENERAL AMENDMENTS F GENERAL AMENDMENTS F GENERAL AMENDMENTS G GENERAL REVISION TO GF PLAN ADJUSTED	ISSUED BY NF NF NF AS NF	7 DRAWN BY SO SO SO SO SO SO	 PATE 01/12/2020 07/12/2020 04/01/2021 21/05/2021 29/07/2021 29/07/2021 28/00/2021 	0m 4m UIIIIII VISUAL SCALE	8m 1:200 @ A	12m 1	16m 20m		CONSULTANTS DEVELOPMENT C SPP-21-000 Issued 21/12/2 This document and conditions of con issued under the provisions of the E	01 [™] 2021 sent form the approval	NORTH POINT	CLIENT WESTMINSTER DRAWING TITLE SHADOW DIAGF		F	PRC PR 54 Scl
CLASSROOM SIZES H GENERAL REVISION TO GF PLAN	NF	SO	02/11/2021						and Assessment Act 1979. Kerry Robinson, OAM Cherry Robinson, OAM Cherry Robinson, OAM Market Resource and the anti- property of the second seco		THIS DRAWING ISSUE HAS BEEN REVIEWED BY DIRECTOR - SO	DATE 02/11/2021 PROJECT NUMBER 037 / 17-18	SCALE @ A1 1:200 DRAWING No. A305	ISSUE H	JS Suite BELL T M E W ABN 7 Nomin

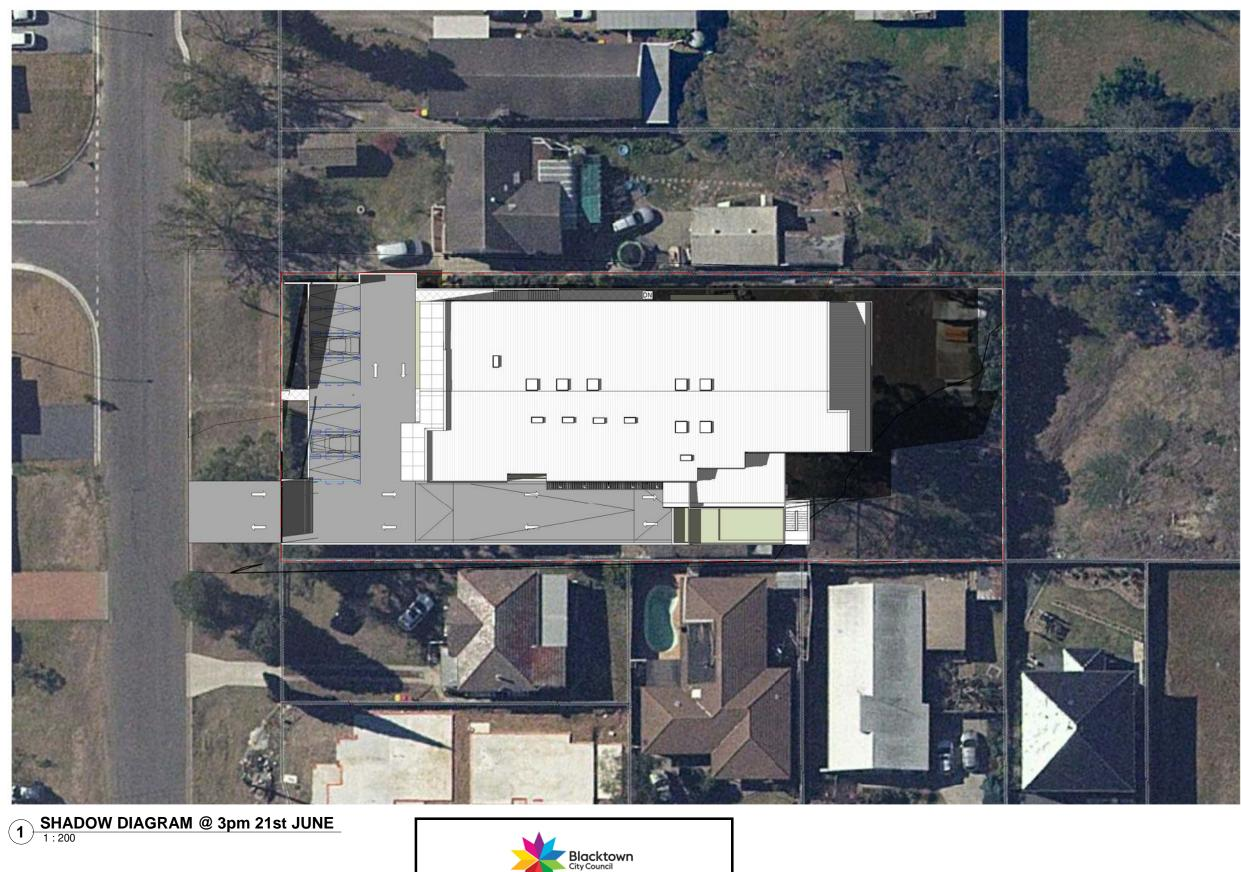
OJECT ROPOSED CHILDCARE

4 Westminster Street chofields

S Architects Pty Ltd ite 4.04, Level 4, No: 5 Celebration Drive ILLA VISTA ~ NSW 2153 Australia .if: 1 2814-6991 FAX: 61 2 8814-6992 .if: 142 06 60 4 .if: 06 06 4 .







			City Council			
REVISION SCHEDULE ISSUE DESCRIPTION A DRAFT PLANS	NF SO 01/12/2020		CONSULTANTS DEVELOPMENT CONSENT SPP-21-00001 Issued 21/12/2021		CLIENT WESTMINSTER PROJECTS	PROJI PRC
B DEVELOPMENT APPLICATION GENERAL AMENDMENTS GENERAL AMENDMENTS GENERAL AMENDMENTS GENERAL AMENDMENTS GENERAL AMENDMENTS GENERAL REVISION TO GF PLAN ADJUSTED	NF SO 04/01/2021 NF SO 21/05/2021 AS SO 29/07/2021 NF SO 29/07/2021	ISUAL SCALE 1:200 @ A1	This document and conditions of consent form the approval issued under the provisions of the Environmental Planning		drawing title SHADOW DIAGRAM 07	54 V Scho
G GENERAL REVISION TO GF PLAN AUJUS TED CLASSROOM SIZES H GENERAL REVISION TO GF PLAN	NF SO 28/10/2021 NF SO 02/11/2021		and Assessment Act 1979. Kerry Robinson, OAM	THIS DRAWING ISSUE TAS BEEN REVIEWED BY DIRECTOR - SO	DATE SCALE @ A1 02/11/2021 1 : 200	JS A Suite 4. BELLA
			CHIEFE EXECUTIVE OFFICE ARE COPYRIGHT AND MAY NOTER REPROJUCED IN WINKLE OF PART OR 94 ANY WEDUL, WITHOUT THE WRITEN PERMISSION OF A MEMISTERS FUTULE DO NOT SOLAR THE REPROVING LE REVIEWE PERMISSION OF A MEMISTERS FUTULE DO NOT SOLAR THE REPROVING LE REVIEWE DESCREPANCES AND SERVICENTONS		PROJECT NUMBER DRAWING No. IS 037 / 17-18 A306 H	SUE N N E ii W N ABN 70 11 Nominated

DECT OPOSED CHILDCARE

Westminster Street hofields

Architects Pty Ltd 4.04, Level 4, No: 5 Celebration Drive A VISTA - NSW 2153 Australia 612 8814-6991 FAX: 61 2 8814-6992 514 120 60 60 4 :info @ jaarchitects.com.au 119 94 675 info @ i







EVISION SCHEDULE			
UE DESCRIPTION	ISSUED BY	DRAWN BY	DATE
A DRAFT PLANS	NF	SO	01/12/2020
B DEVELOPMENT APPLICATION	NF	SO	07/12/2020
C GENERAL AMENDMENTS	NF	SO	04/01/2021
D GENERAL AMENDMENTS	NF	SO	21/05/2021
E GENERAL AMENDMENTS	AS	SO	29/07/2021
F GENERAL AMENDMENTS	NF	SO	27/09/2021
G GENERAL REVISION TO GF PLAN ADJUSTED CLASSROOM SIZES	NF	SO	28/10/2021
H GENERAL REVISION TO GF PLAN	NF	SO	02/11/2021

and the second sec
and the second se
- per
and the second second
and the second second
States
and the second
The second second
they are
the second s
and the second s

Aluminium Awning



ЕСТ POSED CHILDCARE

estminster Street fields

rchitects Pty Ltd A LineCLS Fly Ltd 04, Level 4, No: 5 Celebration Drive VISTA - NSW 2153 Australia 11 2 8814-6991 FAX: 61 2 8814-6992 51 412 06 06 04 11 20 9 jarchitects.com.au www.jsarchitects.com.au 946 575 Architect: Szymon Ochudzawa (RAIA 6865)







DEVELOPMENT CONSENT SPP-21-00001 Issued 21/12/2021

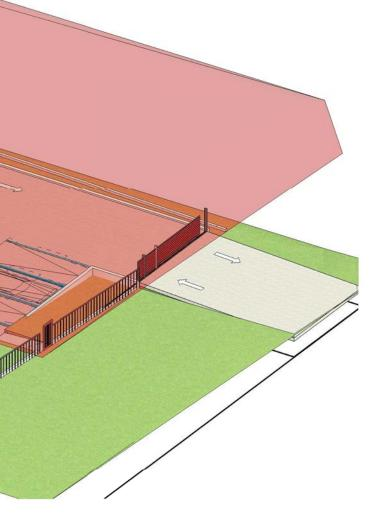
This document and conditions of consent form the approval issued under the provisions of the Environmental Planning and Assessment Act 1979.

Kerry Robinson, OAM Chief Executive Officer

1 9m HEIGHT LIMIT DIAGRAM

REVISION SCHEDULE				
ISSUE DESCRIPTION			DRAWN BY	
A DRAFT PLANS		NF	SO	01/12/2020
B DEVELOPMENT AP	PLICATION	NF	SO	07/12/2020
C GENERAL AMENDA		NF	SO	04/01/2021
D GENERAL AMENDA	IENTS	NF	SO	21/05/2021
E GENERAL AMENDA		AS	SO	29/07/2021
F GENERAL AMENDA	IENTS	NF	SO	27/09/2021
G GENERAL REVISIO CLASSROOM SIZES	N TO GF PLAN ADJUSTED	NF	SO	28/10/2021
H GENERAL REVISIO	N TO GF PLAN	NF	SO	02/11/2021
-				

B



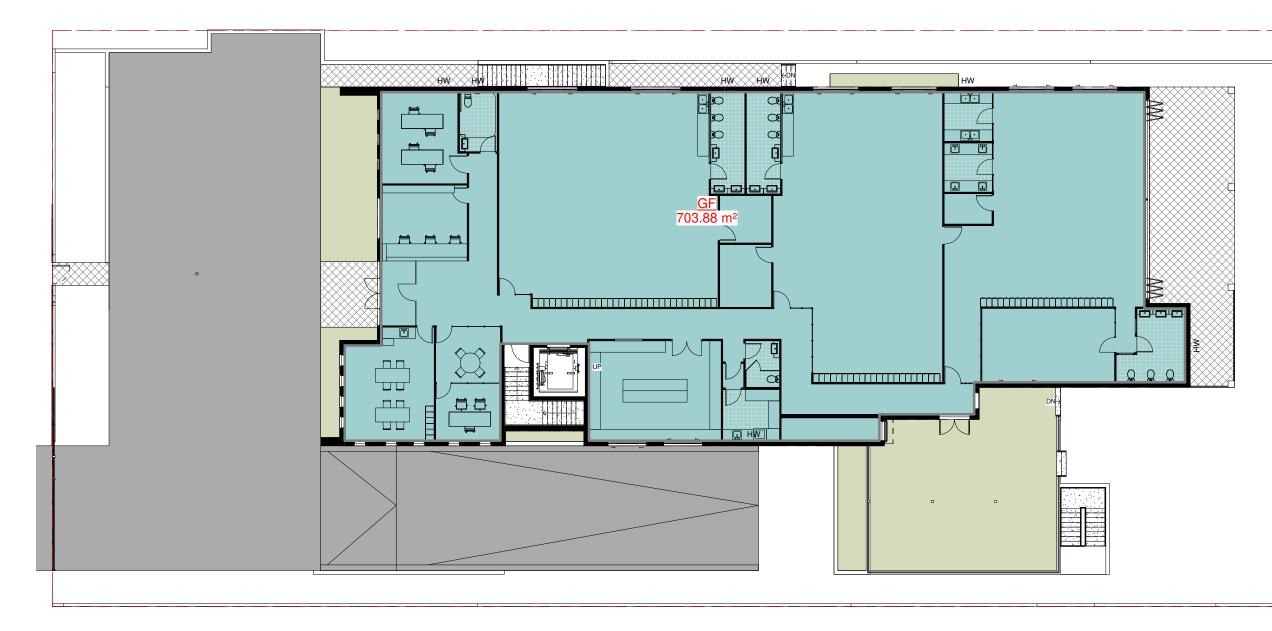
POSED CHILDCARE

estminster Street fields


chitects Pty Ltd CHILECIS F LY LLU I, Level 4, No: 5 Celebration Drive STA ~ NSW 2153 Australia 2 8814-6991 FAX: 61 2 8814-6992 412 06 06 04 06 [jsarchitects.com.au w]sarchitects.com.au 486 757 critited: Soymon Odvudzawa (PMA 6865)







1 FLOOR AREA DIAGRAM GF



REVISION SCHEDULE				0m 2m	4m	6m	8m	10m	CONSULTANTS	PM	NORTH POINT	CLIENT			PROJE
ISSUE DESCRIPTION	ISSUED BY			10000				\exists			\sim	WESTMINSTER P	ROJECTS		PROF
A DRAFT PLANS	NF	SO	01/12/2020								1 F				
B DEVELOPMENT APPLICATION	NF	SO	07/12/2020	VISUAL SCALE	1:100 @ A	.1									
C GENERAL AMENDMENTS	NF	SO	04/01/2021									DRAWING TITLE			54 W
D GENERAL AMENDMENTS	NF	SO	21/05/2021												
E GENERAL AMENDMENTS	AS	SO	29/07/2021									FLOOR AREA DIA	GRAMS		Scho
F GENERAL AMENDMENTS	NF	SO	27/09/2021												
G GENERAL REVISION TO GF PLAN ADJUSTED CLASSROOM SIZES	NF	SO	28/10/2021								THIS DRAWING ISSUE	DATE	SCALE @ A1		JS Ar
H GENERAL REVISION TO GF PLAN	NF	SO	02/11/2021								HAS BEEN REVIEWED	02/11/2021	1:100		Suite 4.0
											BY				BELLA V
											DIRECTOR - SO				T .61
									DISCLAIMER: CONCEPTS AND INFORMATION CONTAINED IN THIS DRAWING ARE COPYRIGHT AND MAY			PROJECT NUMBER	DRAWING No.	ISSUE	M :61
									NOT BE REPRODUCED IN WHOLE OR PART OR BY ANY MEDIUM, WITHOUT THE WRITTEN PERMISSION OF JS ARCHITECTS PTY LTD. DO NOT SCALE THIS DRAWING, USE FIGURED			037 / 17-18	A402	н	W :w
									DIMENSIONS ONLY. VERIFY ALL PROJECT DIMENSIONS BEFORE COMMENCING ON-SITE WORK OR OFF-SITE FABRICATION. NOTIFY JS ARCHITECTS PTY LTD OF ANY DISOPENDATION DOTOR DISOPENDATION OF THE DISOPENDATION OF THE DISOPENDATION OF THE DISOPENDATION.					••	ABN 70 119 Nominated A

AREA CALCULATION TABLE
Area
703.88 m ²

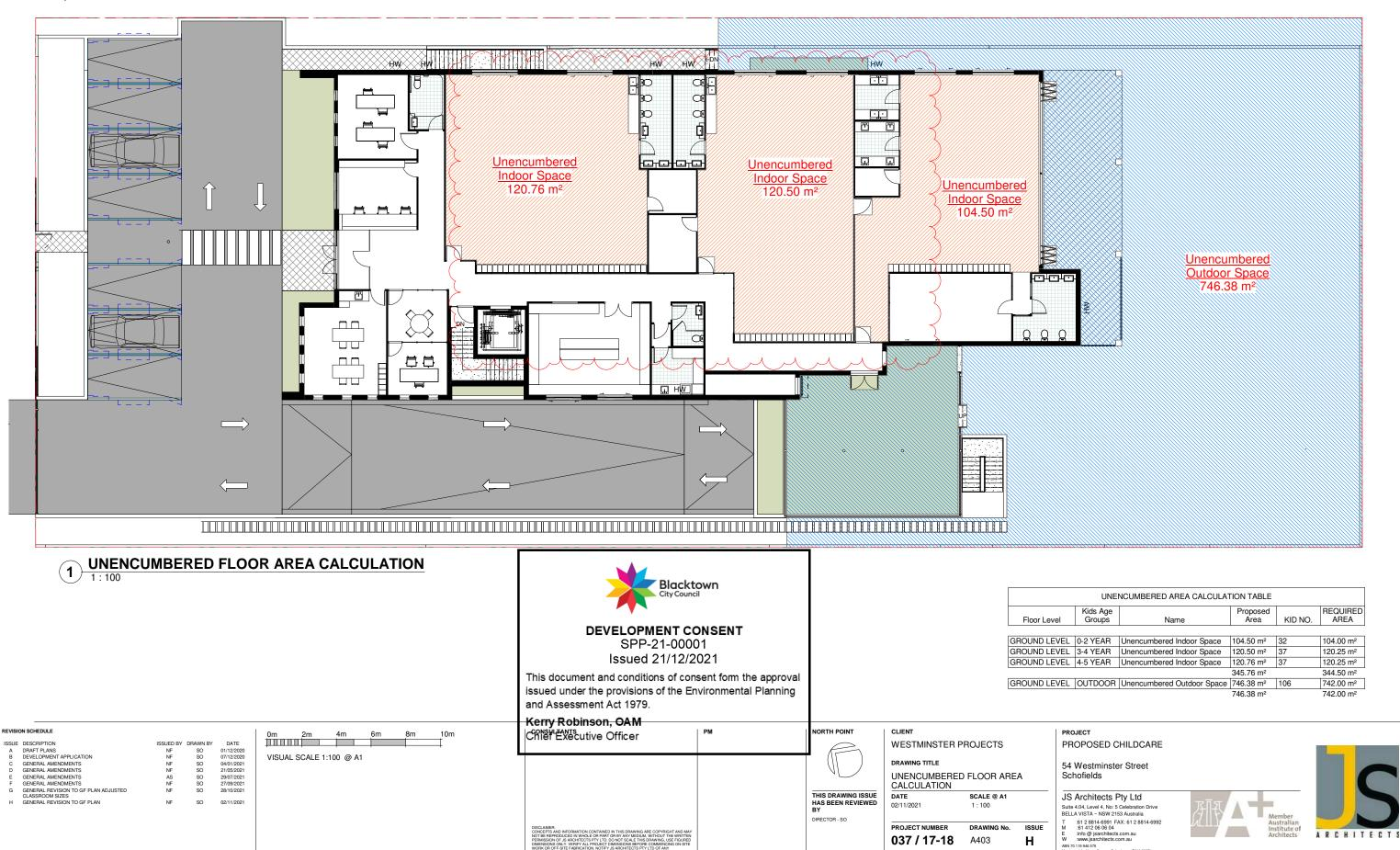
IECT DPOSED CHILDCARE

Nestminster Street ofields

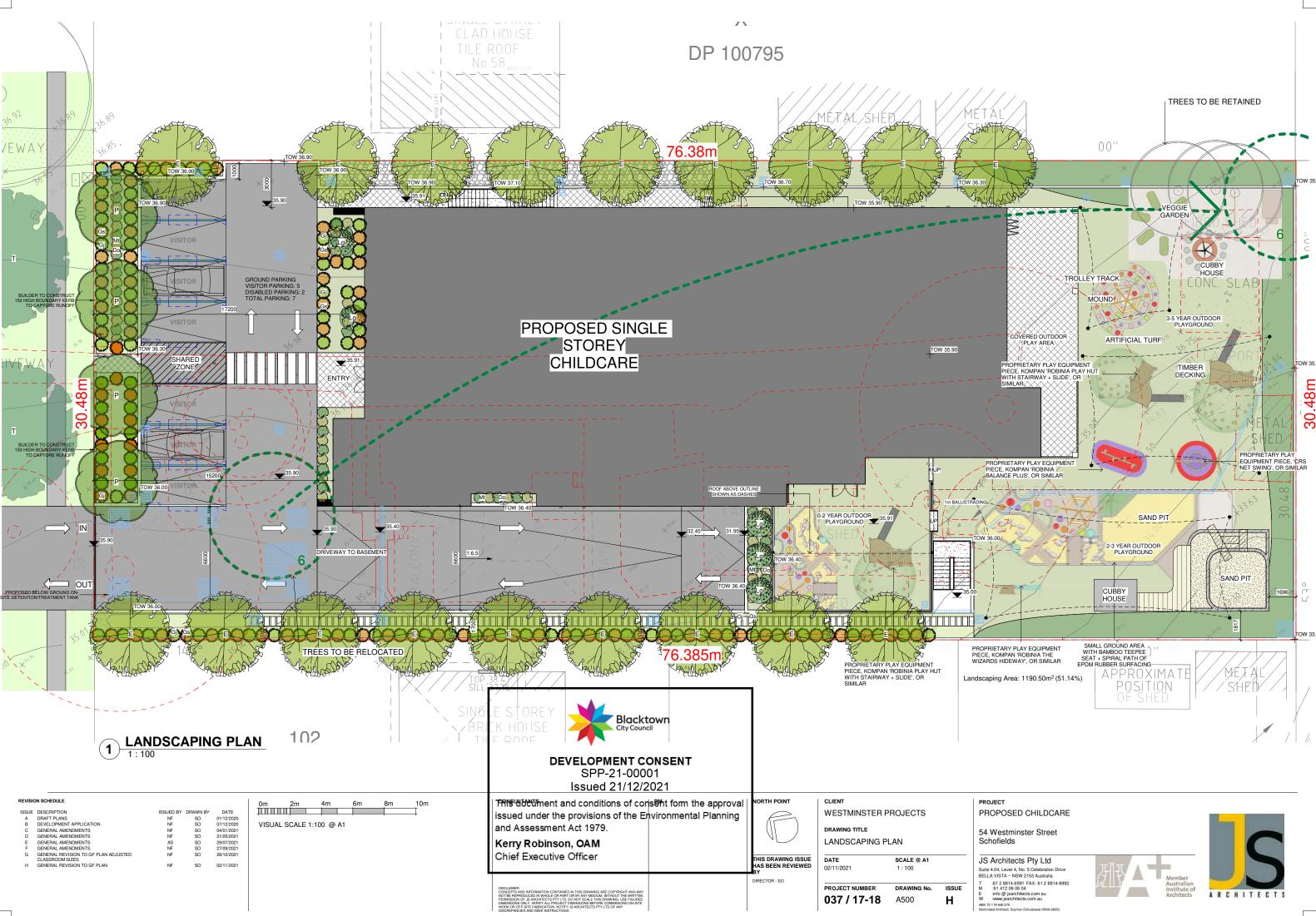
Architects Pty Ltd :04, Level 4, No: 5 Celebration Drive VISTA - NSW 2153 Australia 61 2 8814-6991 FAX: 61 2 8814-6992 :61 412 00 60 64 :info @ jearchitects.com.au 19 946 75 d richitect Saymon Cahudzasa (RMA 6865)

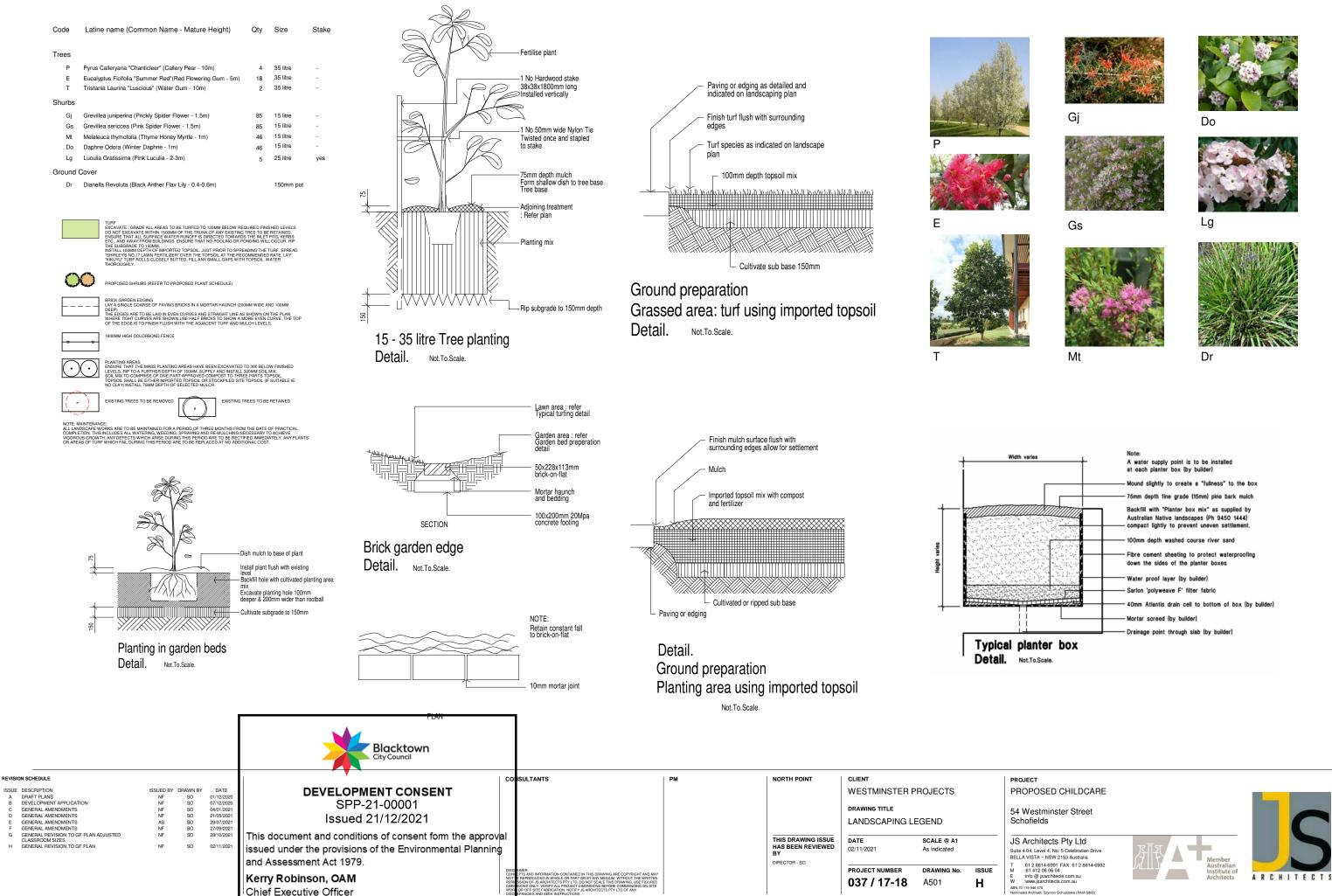






UNENCUMBERED AREA CALCULATION TABLE											
Kids Age Groups	Name	Proposed Area	KID NO.	REQUIRED AREA							
0-2 YEAR	Unencumbered Indoor Space	104.50 m ²	32	104.00 m ²							
3-4 YEAR	Unencumbered Indoor Space	120.50 m ²	37	120.25 m ²							
4-5 YEAR	Unencumbered Indoor Space	120.76 m ²	37	120.25 m ²							
		345.76 m ²		344.50 m ²							
OUTDOOR	Unencumbered Outdoor Space	746.38 m ²	106	742.00 m ²							
		746.38 m ²	•	742.00 m ²							



















:info@jsarchitects.com.au :www.jsarchitects.com.au 0 119 946 575

LANDSCAPING SPECIFICATION:

1: SITE PREPARATION

PRIOR TO THE COMMENCEMENT OF ANY SITE LANDSCAPE WORKS, REMOVE ALL BUILDING RUBBISH AND DEBRIS FROM THE SITE, REMOVE ALL WEED GROWTH AND UNWANTED REMNANT PLANT MATERIAL. DO NOT BURY SURPLUS BUILDING MATERIAL ON THE SITE. FORM UP ALL GROUND SURFACES, ALLOWING FOR GRADES FOR DRAINAGE AS REQUIRED, AND TO LEVELS ALLOWING FOR LANDSCAPE PREPARATION AND FINISHES TO PROCEED. ALLOW FOR SUPPLEMENTARY AND INTRODUCED TOPSOILS AS LATER SPECIFIED, TO ACHIEVE FINISHED LEVELS. BUILD UP, AND / OR REDUCE FORMATION LEVELS TO ENABLE LANDSCAPE FINISHES TO BE FINISHED OFF FLUSH WITH PITS, PATHWAYS, KERBS, AND GARDEN EDGING. PRIOR TO THE COMMENCEMENT OF ANY SITE LANDSCAPE WORKS, REMOVE ALL BUILDING RUBBISH AND DEBRIS FROM THE SITE, REMOVE ALL WEED GROWTH AND UNWANTED REMNANT PLANT MATERIAL. DO NOT BURY SURPLUS BUILDING MATERIAL ON THE SITE. FORM UP ALL GROUND SURFACES, ALLOWING FOR GRADES FOR DRAINAGE AS REQUIRED, AND TO LEVELS ALLOWING FOR LANDSCAPE PREPARATION AND FINISHES TO PROCEED. ALLOW FOR SUPPLEMENTARY AND INTRODUCED TOPSOILS AS LATER SPECIFIED, TO ACHIEVE FINISHED LEVELS. BUILD UP, AND / OR REDUCE FORMATION LEVELS TO ENABLE LANDSCAPE FINISHES TO BE FINISHED OFF FLUSH WITH PITS, PATHWAYS, KERBS, AND GARDEN EDGING.

TO GARDEN AREAS, INCLUDING MULCHED ZONES AROUND TREES IN LAWN, INCLUDING STREET TREES, DEEP RIP AND CULTIVATE ALL MATERIAL, AS FOUND, TO A MEAN DEPTH OF 300 MM. TO LAWN AREAS, REDUCE RIPPING AND CULTIVATION TO A DEPTH OF 100 MM. ALL CULTIVATED MATERIAL SHALL BE REDUCED TO A FINE TILTH; IN THE PROCESS OF CULTIVATION, REMOVE ALL STONES AND EXCESS CLAY UNDER BURDEN SUFFICIENT TO ALLOW FOR INTRODUCED TOPSOIL SPECIFIED BELOW.

TO GARDEN AREAS, SUPPLEMENT CULTIVATED SOILS WITH INTRODUCED TOPSOIL MIX COMPRISING 40% COARSE RIVER SAND, 30% COMPOSTED HARDWOOD FINES, OR EQUAL COMPOSTING, AND 30% FINE LOAM. IMPORTED TOPSOIL SHALL HAVE A PH IN THE RANGE 5.5 -7.0. THIS IMPORTED MATERIAL SHALL BE ADDED TO GARDEN AREAS AT A RATE OF THE EQUIVALENT OF A 100 MM THICK LAYER OF MATERIAL PLACED OVER THE WHOLE OF THE CULTIVATED AREA. INTRODUCED MATERIAL SHALL BE MIXED INTO CULTIVATED SITE SOIL TO CREATE A MIX OF SITE AND IMPORTED SOIL, TO A MEAN DEPTH OF 300 MM. ALL BUILDING UP TO LEVELS OR BULK FILL SHALL BE CARRIED OUT IN INTRODUCED MATERIAL.

NOTE: WHERE MULCHED BEDS ARE TO BE FORMED AROUND AN EXISTING TREE, OR GROUP OF EXISTING TREES, PREPARATION SHALL BE LIMITED TO THE FOLLOWING WORKS:

A) WITHIN THE CRITICAL ROOT ZONE, (IE A DISTANCE FROM THE TREE HAVING A RADIUS 5 TIMES THE TRUNK DIAMETER) REMOVE ALL WEED AND GRASS GROWTH.

B) LIMIT CULTIVATION TO A DEPTH OF 150MM, AND CARRY OUT ALL CULTIVATION WORKS BY HAND

- ENSURING THAT MAJOR TREE ROOTS NEAR THE SURFACE ARE NOT DAMAGED.
- C) SOIL SUPPLEMENTATION SHALL BE LIMITED TO ADDITION OF GYPSUM ONLY.
- D) MULCH AS LATER SPECIFIED.
- E) PLANTING WITHIN THE CRITICAL ROOT ZONE SHALL BE LIMITED TO NATIVE GRASSES AND GROUND COVERS ONLY; PLANTING WORKS SHALL BE CARRIED OUT BY HAND, WITH NO DISTURBANCE OF THE PRIMARY
- ROOT STRUCTURE OF EXISTING TREES.

2: TURFING:

AREAS TO BE TURFED SHALL BE GRADED AFTER CULTIVATION TO CREATE AN EVEN SURFACE READY TO RECEIVE SCREEDING AND TURE, AS SPECIFIED BELOW. IN GRADING, ALLOW FOR ALL FALLS TO DRAINAGE OUTLETS AS REQUIRED TO ALLOW FOR FREE DRAINAGE OF THE TURFED ZONES, AND FOR DRAINAGE TO PITS, AS REQUIRED. FOLLOWING GRADING, PROVIDE AND LAY A SCREEDED TOPSOIL MIX COMPRISING 50% LOAM, 40% COARSE SAND AND 10% DRIED AND SHREDDED FOWL MANURE.

SCREEDING SHALL BE LAID TO A MEAN DEPTH OF 20 MM AND SHALL BE SCREED BOARD LEVELLED TO AN EVEN SURFACE, AND TO REQUIRED FALLS, READY TO RECEIVE TURF. DAMP DOWN WITH A FINE SPRAY IMMEDIATELY PRIOR TO THE PLACEMENT OF TURF.

TURF SHALL BE CT - 2 COUCH, SUPPLIED AS ROLLS, PLACED WITHOUT JOINTS IN THE PREPARED SCREED MATERIAL. DEEP WATER TURF IMMEDIATELY FOLLOWING PLACEMENT, AND LIGHT ROLL SURFACE FOLLOWING WATERING, LEVELLING OUT ANY UNEVEN ZONES.

3: EDGING:

EDGING TO TURFED AND / OR GRAVEL PAVED AREAS, WHERE THEY ABUT GARDEN AREAS SHALL BE SELECTED CLAY PAVER. BRICKS ARE TO BE LAID IN A CONTINUOUS MORTAR BED OF SUFFICIENT DEPTH THE PREVENT HORIZONTAL DISTORTION AND HAUNCHED TO PREVENT LATERAL MOVEMENT OF EDGING. LAY BRICKS WITH FLUSHED MORTAR JOINTS. EDGING SHALL BE FINISHED FLUSH WITH ADJACENT TURF. WHERE ANY LENGTH OF EDGING EXCEEDS 6 METRES PROVIDE FULL EXPANSION JOINTS (EDGING AND BEDDING) AT 6M CENTRES.

4: PLANTING:

PLANT OUT ALL PLANT MATERIALS TO THE SET OUT NOTED ON THE DRAWINGS, AND TO THE QUANTITY, SIZE AND SPECIES SCHEDULED. REMOVE ALL PLANTS FROM NURSERY CONTAINERS, DIG OUT PLANTING HOLES TO THE DEPTH OF THE CONTAINER, PLUS 25 MM, AND TO DOUBLE THE DIAMETER OF THE CONTAINER. TYPICALLY PLACE PLANTS 20 - 25 BELOW ADJACENT FINISHED GROUND LEVEL, AND BACK FILL ALLOWING FOR NO VOIDS, AND TO FORM LOCALIZED DISHING AROUND EACH PLANT. PLACE PLANTS INTO DAMPED SOIL, AND DEEP WATER IMMEDIATELY FOLLOWING PLANTING.

MULCH ALL PLANTER AREAS WITHIN 24 HOURS OF PLANTING, TAKING CARE THAT MULCH IS PLACED FREE FROM PLANT STEMS.

VEGETATIVE MULCH SHALL COMPRISE WEED FREE LEAF LITTER MATERIAL LAID TO A MEAN DEPTH OF 75 MM. GRAVEL MULCH SHALL BE NEPEAN RIVER GRAVEL OR APPROVED EQUAL ROUNDED RIVER GRAVEL, GRADED TO PASS 12MM AND 6MM (MAX / MIN) SIEVE AND PLACED IN A LAYER 40MM THICK.

5: STAKING AND TYING:

STAKE AND TIE ALL PLANTS SCHEDULED, AND ALL PLANTS SUPPLIED IN 25 LITRE, OR GREATER SIZE CONTAINERS. STAKES SHALL BE 37 X 37 X 1800 LONG HARDWOOD STAKES, 1800 LONG, AND EMBEDDED 400 MM. TIES SHALL BE HESSIAN, OR EQUAL NON - ABRASIVE MATERIAL, SECURELY FIXED TO STAKES. AND LOOPED AROUND PLANT STEMS IN A FIGURE OF EIGHT PATTERN. TIES SHALL BE SET AT THE APPROXIMATE HALF HEIGHT OF EACH PLANT, AND SHALL BE ADJUSTED SUCH THAT LATERAL GROWTH IS NOT DISTURBED.

6: MAINTENANCE AND ESTABLISHMENT

THE MAINTENANCE AND ESTABLISHMENT PERIOD SHALL BE NOT LESS THAN SIX MONTHS. THE FOLLOWING WORKS SHALL BE CARRIED OUT AS REGULAR ROUTINE, WITH ATTENDANCES TO BE CARRIED OUT TO MEET MINIMUM WATERING REQUIREMENTS.

6.1: REGULARLY DEEP WATER ALL AREAS. TURF SHALL BE WATERED AT MINIMUM INTERVALS OF TWICE PER WEEK UNTIL TURF HAS ACHIEVED A HEIGHT OF 50MM ABOVE PLANTED HEIGHT AT WHICH TIME INITIAL MOWING SHALL BE CARRIED OUT. TURF SHALL BE REGULARLY MOWN AND WATERED THEREAFTER. ALL GRASS CLIPPINGS SHALL BE REMOVED FROM THE SITE. MULCHED AREAS SHALL BE DEEP WATERED AT MINIMUM INTERVALS OF ONE WEEK

6.2: REPLACE ANY PLANTS THAT DO NOT PROGRESS, OR DIE, DURING THE MAINTENANCE PERIOD.

6.3: KEEP ALL GRASSING AND PLANTED ZONES IN A WEED FREE CONDITION: TREAT ALL PLANTS WHICH SUFFER DISEASE OR INSECT INFESTATION WITHIN THIS PERIOD.

7: PROTECTION OF TREES RETAINED ON AND ADJACENT TO SITE

EXISTING TREES SO INDICATED SHALL BE RETAINED. THE TREES SHALL BE PROTECTED FOR THE PERIOD OF CONSTRUCTION BY THE ERECTION OF A FENCE NOT LESS THAN 1800 HIGH, SET OUT 5 TIMES THE STEM DIAMETER OF THE TREE, OR 3 METRES CLEAR OF THE TREE, WHICHEVER IS THE GREATER. WHERE EXISTING PROTECTION FENCING EXISTS, IT SHALL BE MAINTAINED. THE PROTECTED ZONE WITHIN THIS FENCE SHALL NOT BE INTERFERED WITH IN ANY WAY DURING CONSTRUCTION; THE PROTECTED AREA SHALL BE MULCHED AT THE TIME OF ERECTION OF THE PROTECTION FENCES WITH LEAF LITTER MULCH TO A THICKNESS OF 75 MM AND THE FENCED ZONE SHALL BE REGULARLY WATERED. FINISHING LANDSCAPE WORKS WITHIN THESE AREAS SHALL BE CARRIED OUT ON GROUND LEVELS AS FOUND, WITH MINIMUM CULTIVATION. PROVIDE SIMILAR PROTECTION TO PRIMARY ROOT ZONES OF TREES ON ADJOINING PROPERTIES WHERE ROOT ZONES PROJECT INTO THE PROPERTY.

SLABS

COMMENCEMENT OF FILLING.

9: WEED ERADICATION

THE ERADICATION OF THESE WEEDS IS TO BE CARRIED OUT PROGRESSIVELY THROUGHOUT THE PERIOD OF CONSTRUCTION. EXCEPT WHERE EXCAVATION WORKS FOR BUILDINGS NECESSITATES BULK EXCAVATION OF THESE PLANTS, EACH OUTBREAK OF THE PLANTS SHALL BE PROGRESSIVELY ERADICATED BY PROGRESSIVE APPLICATIONS OF WEEDICIDES SELECTED FOR THE SPECIFIC WEEDS ENCOUNTERED. APPLICATIONS OF WEEDICIDES SHALL BE CARRIED OUT STRICTLY IN ACCORDANCE WITH THE MANUFACTURER'S DIRECTIONS AND IN ACCORDANCE WITH ANY SAFE WORKING REQUIREMENTS APPLICABLE TO THE CONSTRUCTION SITE AND TO ADJOINING SITES.

> and Assessment Act 1979. Kerry Robinson, OAM Chief Executive Officer

REVISION SCHEDULE			
ISSUE DESCRIPTION	ISSUED BY		
B DEVELOPMENT APPLICATION C GENERAL AMENDMENTS	NF NF	SO SO	07/12/2020 04/01/2021
D GENERAL AMENDMENTS E GENERAL AMENDMENTS	NF AS	SO SO	21/05/2021 29/07/2021
F GENERAL AMENDMENTS G GENERAL REVISION TO GF PLAN ADJUSTED	NF NF	SO SO	27/09/2021 28/10/2021
CLASSROOM SIZES			
H GENERAL REVISION TO GF PLAN	NF	SO	02/11/2021

8: LANDSCAPE CONSTRUCTION IN PLANTER BOXES AND ON SUSPENDED CONCRETE

LANDSCAPE CONSTRUCTION WORKS INCLUDING DRAINAGE BASE, FILTERS, SAND AND TOPSOIL FILLING ALL SHALL BE CARRIED OUT AS DETAILED AND ANNOTATED ON THIS DRAWING. NO WORKS SHALL BE CARRIED OUT ON SLABS AND WITHIN PLANTER BOXES UNTIL ALL DRAINAGE INSTALLATIONS HAVE BEEN CHECKED TO ENSURE THAT NO WATER IS HELD ON SLABS. ANY PONDING SHALL BE REMOVED PRIOR TO



DEVELOPMENT CONSENT SPP-21-00001 Issued 21/12/2021

This document and conditions of consent form the approval issued under the provisions of the Environmental Planning

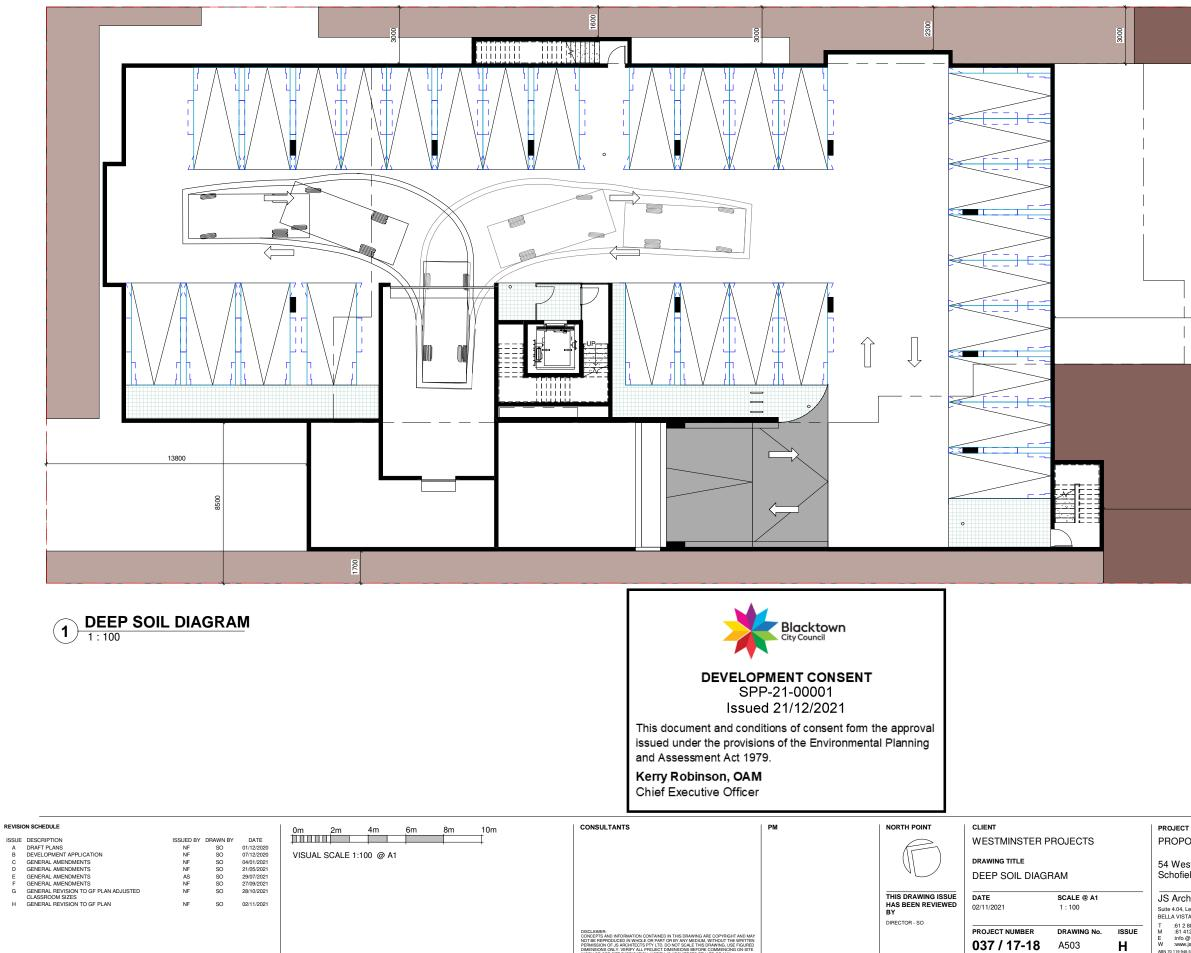
ЕСТ POSED CHILDCARE

estminster Street ofields

rchitects Pty Ltd 4. Level 4. No: 5 Celebration Drive /ISTA ~ NSW 2153 Australia 2 8814-6991 FAX: 61 2 8814-6992 412 06 06 04 fo @ jsarchitects.com.au ww.jsarchitects.com.au 946 575 irchitect: Szymon Ochudzawa (RAIA 6865)







23068
 20469

SITE AREA: 2327 sqm

DEEP SOIL PROVIDED (Min 6m Depth): 527.069m² (22.65%) TOTAL DEEP SOIL PROVIDED: 778.281m² (33.44%)

PROJECT PROPOSED CHILDCARE

54 Westminster Street Schofields

 JS Architects Pty Ltd

 Suite 4.04, Level 4, No: 5 Celebration Drive

 BELLA VISTA ~ NSW 2153 Australia

 T · :61 2814-6991 FAX: 61 2 8814-6992

 M · :61 412 06 06 04

 E · :info @ jsarchitects.com.au

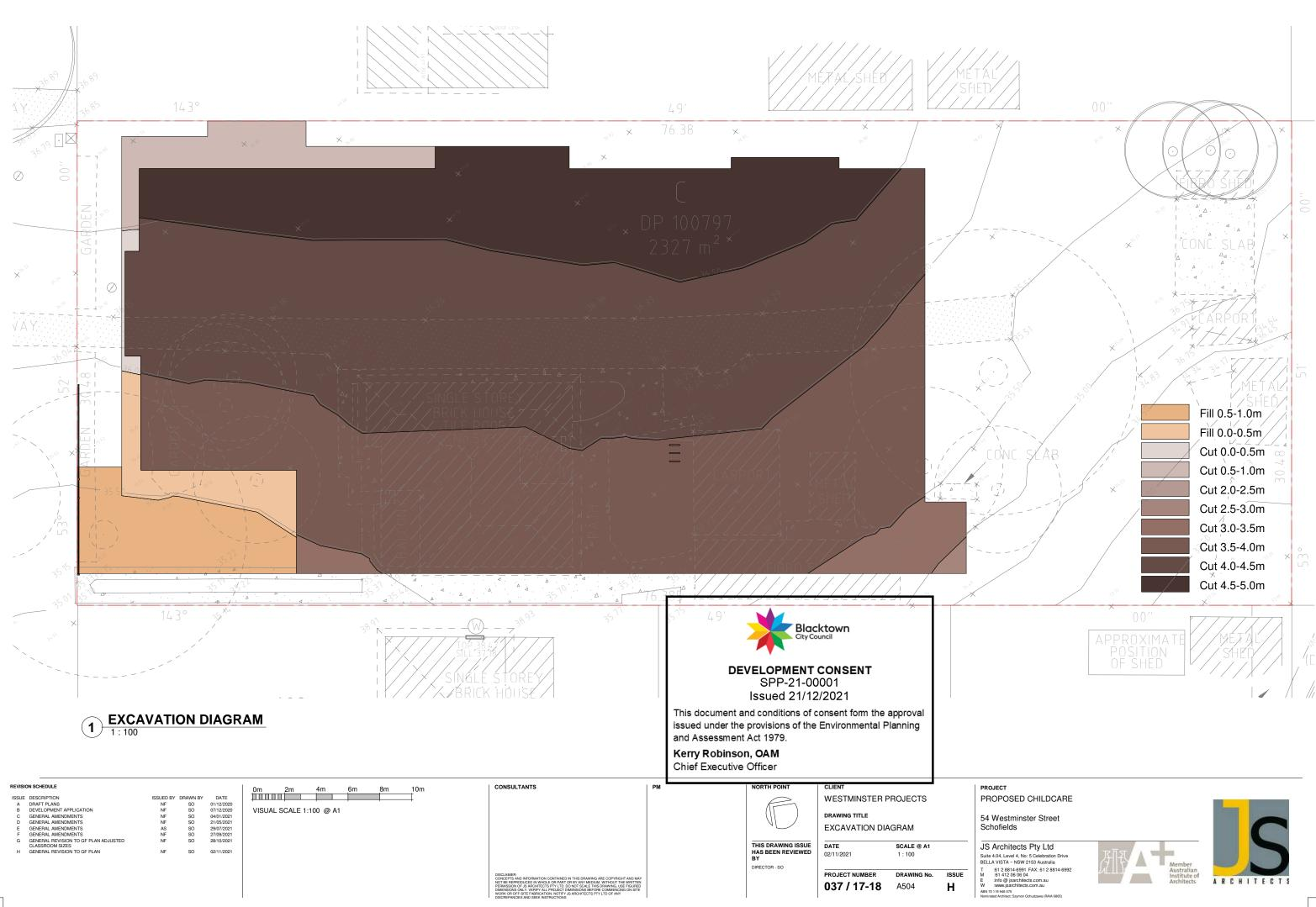
 VM · :www.jsarchitects.com.au

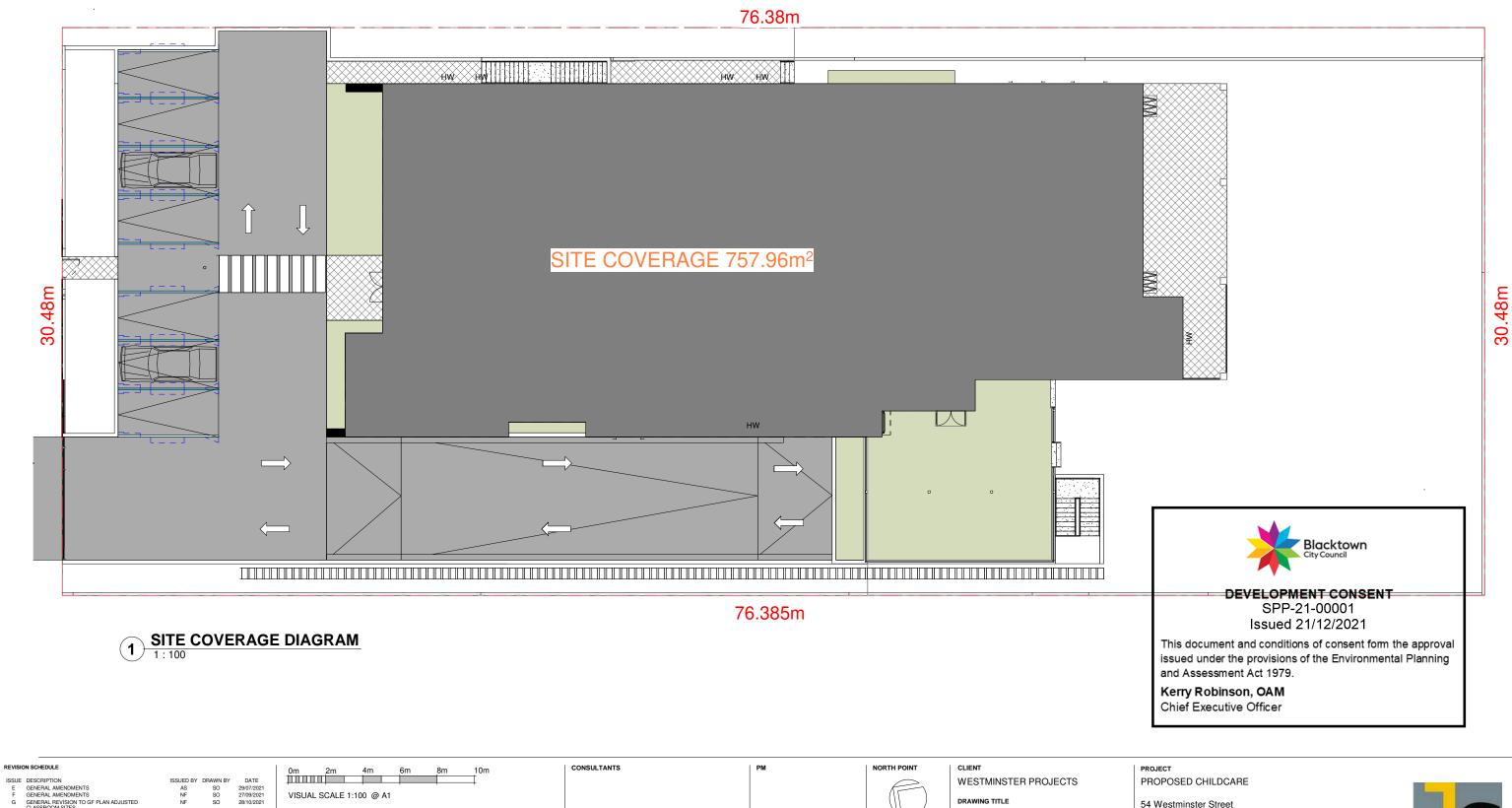
 ABN 70 119 948 575

 Nominaed Architects.Symon Chudzawa (RMA 6865)









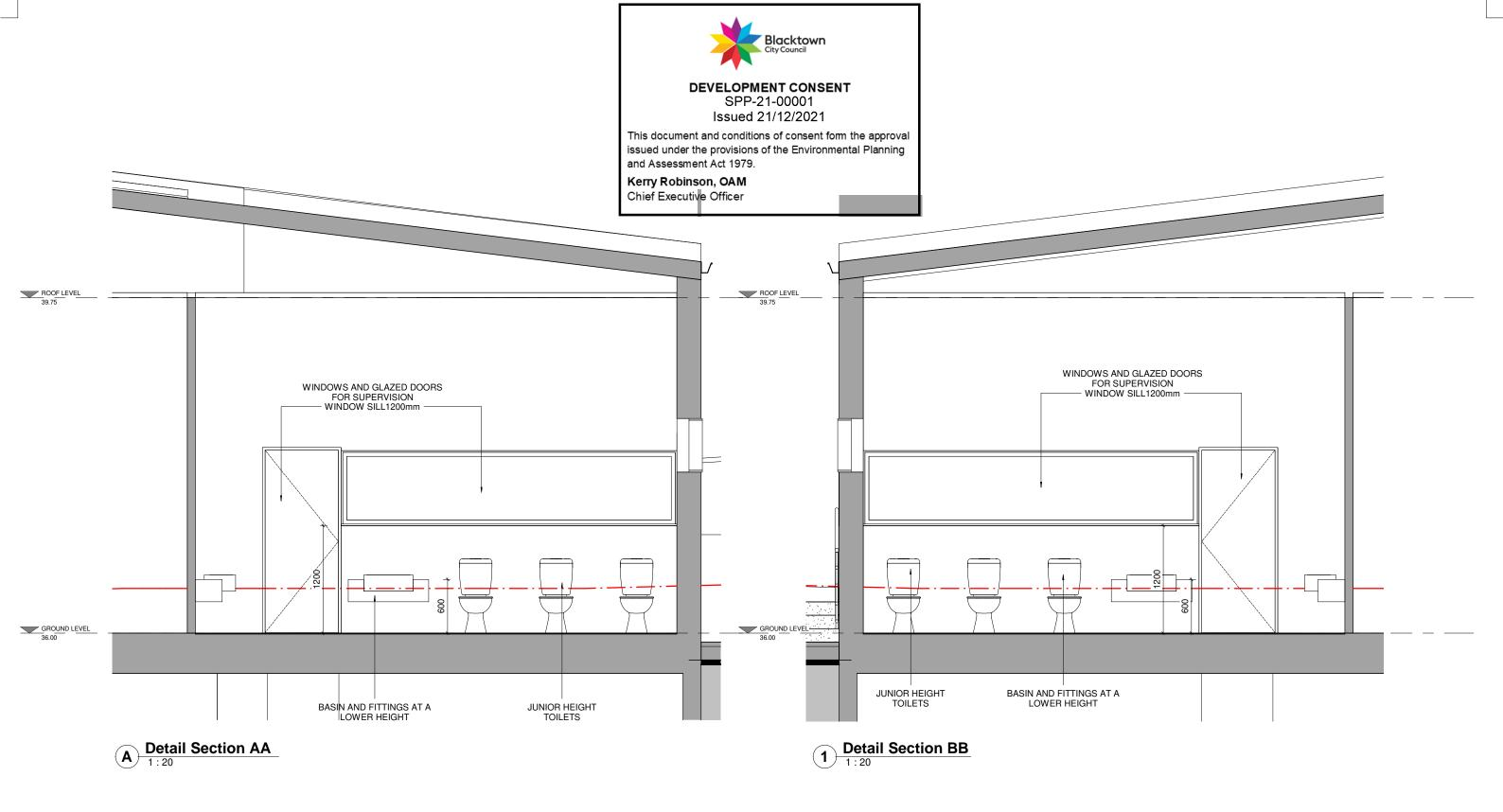
ISSUE DESCRIPTION ISSUED BY DRAWN BY DATE E GENERAL AMENDMENTS AS SO 2907/2021 F GENERAL AMENDMENTS NF SO 2709/2021 G GENERAL AMENDMENTS NF SO 2709/2021 G GENERAL REVISION TO GF PLAN ADJUSTED NF SO 28/10/2021	VISUAL SCALE 1:100 @ A1			WESTMINSTER P	ROJECTS	F
H GENERAL REVISION TO GF PLAN NF SO 02/11/2021				SITE COVERAGE	DIAGRAM	5
			THIS DRAWING ISSUE HAS BEEN REVIEWED BY	DATE 02/11/2021	SCALE @ A1 1:100	
		DISCLAMER: CONCEPTS AND INFORMATION CONTAINED IN THIS DRAWING ARE COPYRIGHT AND MAY NOTER ERPRODUCED IN WINGLE OR PART OR BY ANY MEDUIA, WITHOUT THE WRITTEN PERMISSION OF A MARTIETCESTFY TO DO NOT SALE HIS DRAWING, LES REFURED DIVERSIONS ONLY VERIFY ALL, PRIVACT DIREGNONS EEROPATIC DISCREPANCIES AND SEEN INSTITUCTIONS	DIRECTOR - SO	PROJECT NUMBER 037 / 17-18	drawing no. A506	

54 Westminster Street Schofields

JS Architects Pty Ltd Suite 4.04, Level 4, No: 5 Celebration Drive BELLA VISTA ~ NSW 2153 Australia :61 2 8814-6991 FAX: 61 2 8814-6992 :61 412 06 06 04 info @ jsarchitects.com.au www.jsarchitects.com.au







DESCRIPTION				0m 0.4m 0.8m 1.	2m 1.6m	2m	CONSULTANTS	PM	NORTH POINT	CLIENT		Pi
	ISSUED BY	DRAWN BY				1			\bigcirc	WESTMINSTER P	ROJECTS	P
GENERAL AMENDMENTS	AS	SO	29/07/2021						E			
GENERAL AMENDMENTS	NF	SO	27/09/2021	VISUAL SCALE 1:20 @ A1								
GENERAL REVISION TO GF PLAN ADJUSTED CLASSROOM SIZES	NF	SO	28/10/2021							DRAWING TITLE		5
GENERAL REVISION TO GF PLAN	NF	SO	02/11/2021							DETAIL SECTION		5
	141	50	02/11/2021							DETAIL SECTION		
									THIS DRAWING ISSUE	DATE	SCALE @ A1	
									HAS BEEN REVIEWED	02/11/2021	1:20	
									BY	02/11/2021	1.20	
									DIRECTOR - SO			
							DISCI AIMER:			PROJECT NUMBER	DRAWING No.	ISSUE
							CONCEPTS AND INFORMATION CONTAINED IN THIS DRAWING ARE COPYRIGHT AND MAY				DRAWING NO.	1330L
							NOT BE REPRODUCED IN WHOLE OR PART OR BY ANY MEDIUM, WITHOUT THE WRITTEN PERMISSION OF JS ARCHITECTS PTY LTD. DO NOT SCALE THIS DRAWING, USE FIGURED DIMENSIONS ONLY, VERIFY ALL PROJECT DIMENSIONS BEFORE COMMENCING ON-SITE			037 / 17-18	A507	H

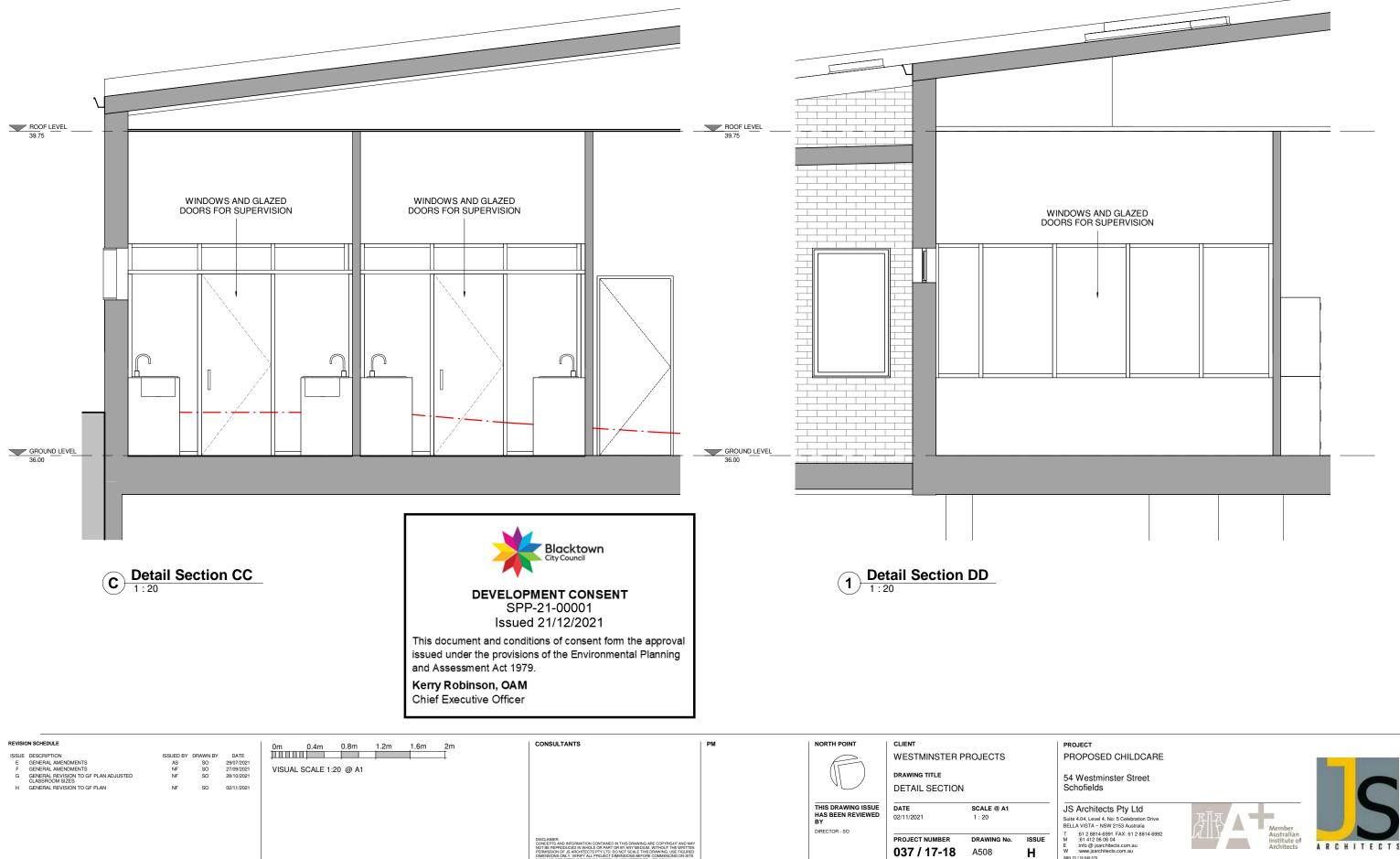
IECT DPOSED CHILDCARE

Vestminster Street ofields

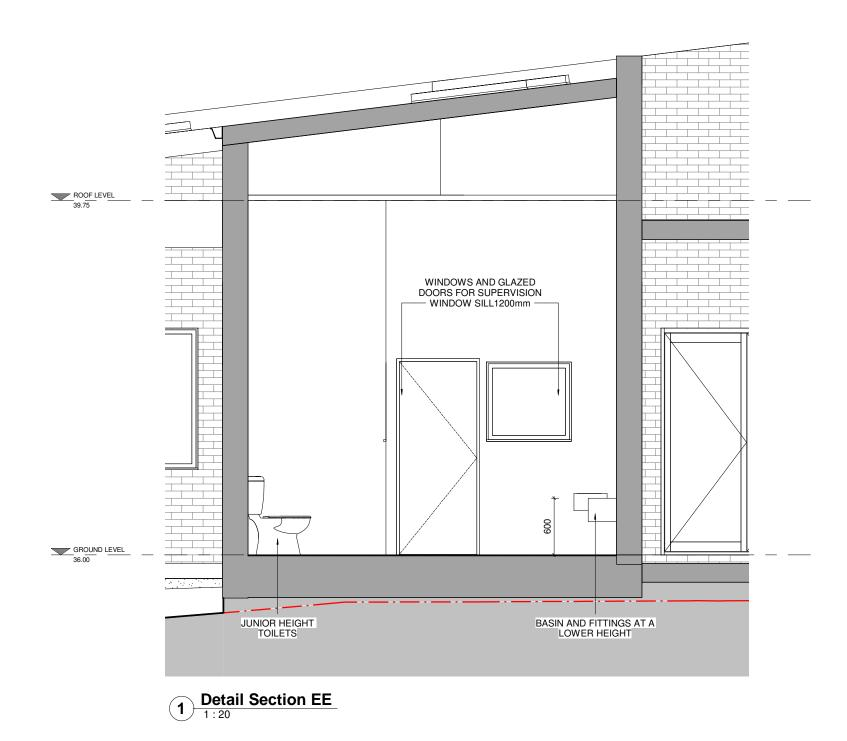
Architects Pty Ltd 04, Level 4, No: 5 Celebration Drive VISTA - NSW 2153 Australia 15 2 881-6991 FAX: 61 2 8814-6992 61 412 06 06 04 10 @ jearchitects.com.au 19 946 75 4 Meinlest: Symon Odrudzawa (RAIA 6865)







61 2 881-66921 FAX: 61 2 8814-6992 :61 412 06 06 04 :info @ jsarchitects.com.au :www.jsarchitects.com.au 70 119 946 575



REVISION SCHEDULE				0m 0.4m 0.8m 1.2m 1.6m 2m	CONSULTANTS	PM	NORTH POINT	CLIENT		PROJEC
ISSUE DESCRIPTION	ISSUED BY	DRAWN BY						WESTMINSTER P	PROJECTS	PROF
E GENERAL AMENDMENTS	AS	SO	29/07/2021					1		
F GENERAL AMENDMENTS	NF	SO	27/09/2021	VISUAL SCALE 1:20 @ A1				1		
G GENERAL REVISION TO GF PLAN ADJUSTED CLASSROOM SIZES	NF	SO	28/10/2021					DRAWING TITLE		54 We
H GENERAL REVISION TO GF PLAN	NF	SO	02/11/2021					DETAIL SECTION	1	Schof
							THIS DRAWING ISSUE	DATE	SCALE @ A1	JS Ar
							HAS BEEN REVIEWED BY	02/11/2021	1 : 20	Suite 4.04 BELLA VI
							DIRECTOR - SO	1		
					DISCLAIMER: CONCEPTS AND INFORMATION CONTAINED IN THIS DRAWING ARE COPYRIGHT AND MAY			PROJECT NUMBER	DRAWING No.	ISSUE M :61 E :info
					NOT BE REPRODUCED IN WHOLE OR PART OR BY ANY MEDIUM, WITHOUT THE WRITTEN PERMISSION OF JS ARCHITECTS PTY LTD. DO NOT SCALE THIS DRAWING, USE FIGURED DIMENSIONS ON LY VERIFY ALL PROJECT DIMENSIONS REFORE COMMENCING ON-SITE			037 / 17-18	A509	H W :ww ABN 70 119 9



DEVELOPMENT CONSENT SPP-21-00001 Issued 21/12/2021

This document and conditions of consent form the approval issued under the provisions of the Environmental Planning and Assessment Act 1979.

Kerry Robinson, OAM Chief Executive Officer

IECT DPOSED CHILDCARE

Nestminster Street ofields

Architects Pty Ltd 4.04, Level 4, No: 5 Celebration Drive VISTA - NSW 2153 Australia 6: 2 8814-6991 FAX: 61 2 8814-6992 :61 42 06 60 64 :inf 0@ jasnthitects.com.au 1946 575 ed Architect: Soymen Odtudates (RMA 6865)



